

# University of Cyprus MAI645 - Machine Learning for Graphics and Computer Vision

#### Andreas Aristidou, PhD Spring Semester 2025



**Co-financed by the European Union** Connecting Europe Facility







### Let's get to know each other: The team



#### **Andreas Aristidou Associate Professor**

Office: FST01, Room B113 **Office hours**: Only after appointment email: <u>andarist@ucy.ac.cy</u>

#### **Research Interests:**

Machine Learning, Deep Learning and its applications in Computer Graphics and Character Animation, Virtual/Augmented Reality, Digital Heritage

https://www.cs.ucy.ac.cy/~andarist



Co-financed by the European Union Connecting Europe Facility



#### **Yiangos Georgiou Teaching Assistant**

**Office hours**: Only after appointment email: georgiou.yiangos@ucy.ac.cy



#### **Theodoros Kyriakou Teaching Assistant**

**Office hours**: Only after appointment email: kyriacou.theodoros@ucy.ac.cy



# MAI4CAREU

### Let's get to know each other: Module website

	University of Cyprus Armonia Armoni Armonia Armonia Ar	Research	Teaching	MoCap Lab	
	MAI 645: Machine Learning for Graphics and Computer Vision				
T F S L	Instructor: Andreas Aristidou Type: Postgraduate (Elective) Prerequisite: Knowledge of a high-level programing language, and experience in programming with Python. Ex- statistics, and probability. Lectures: Thursday, 15:00-18:00 ( $\Theta$ EE01 #202) Recitations: Thursday, 14:00-15:00 ( $\Theta$ EE01 #202) Laboratory: Wednesday, 18:00-19:30 ( $\Theta$ EE01 #101) Teaching Assistants: Yiangos Georgiou	perience with	Iinear algeb	ra, calculus,	
T a	Overview This course will offer an introduction to machine learning algorithms, the use of deep learning and its applications in computer visio as a graduate-level seminar with weekly readings (1 hour per week), summarizations, and discussions of recent papers. >> You can download the syllabus of the course here	n and graphics.	The course wil	ll also operate	
	News				
5	Sign-up now to Moodle using code handed out in class!				
(	Course Schedule and Lectures				
	1. Introduction to Deep Learning in Graphics and Computer Vision Course Objectives and Syllabus. [PDF in EN   10.29 MB]				
L	Lab Schedule				
	Assignments				
	All Assignments will be announced in Moodle. Sign-up using the code handed out in class!				
-	Text Book and Bibliography				
	<ul> <li>Deep Learning, Ian Goodfellow, Yoshua Bengio, Aaron Courville, MIT Press, 2016.</li> <li>Computer Vision: Advanced Techniques &amp; Applications, Steve Holden, Clanrye International, 2019.</li> <li>Pattern Recognition and Machine Learning, by Christopher Bishop, Springer, 2016.</li> <li>Cheat Sheets for Machine Learning.</li> <li>Cheat Sheets for Artificial Intelligence. Follow this link.</li> </ul>				



Co-financed by the European Union

#### The MAI 645 course webpage:

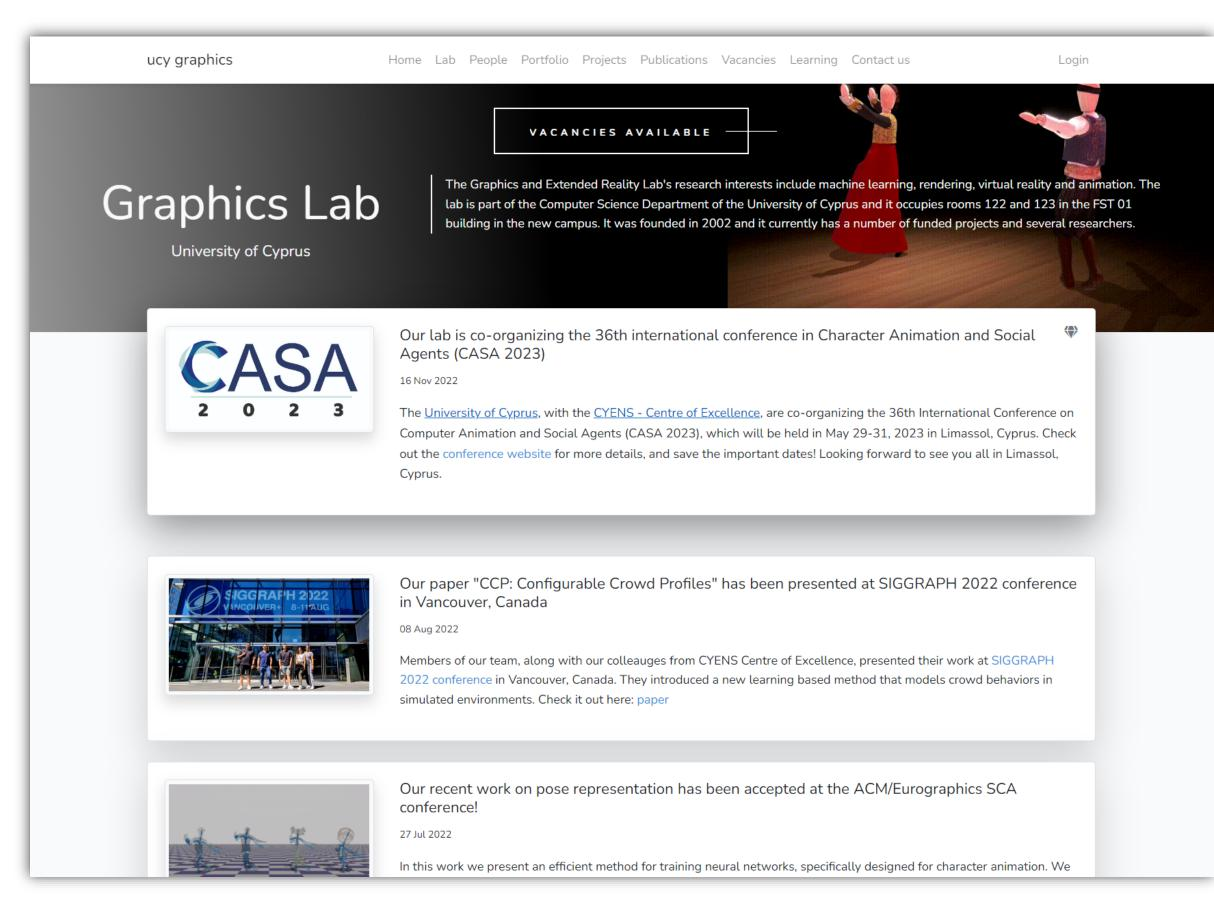
- All notes.
- Course Schedule
- Syllabus

Website: https://www.cs.ucy.ac.cy/courses/MAI645/





### Let's get to know each other: Virtual & Extended Reality Lab





#### Co-financed by the European Union

Connecting Europe Facility

The Graphics and Extended Reality Lab at the University of Cyprus, part of the Computer Science Department, conducts research in areas such as machine learning, rendering, virtual reality and animation.

Founded in 2002, the lab is located in rooms 122 and 123 of the FST 01 building on the university's new campus, and is staffed by two faculty members and twelve research associates. It also has several active, funded projects.

Website: https://graphics.cs.ucy.ac.cy/





#### **Course purpose and objectives**

This course will offer an introduction to machine learning algorithms focusing on computer vision and graphics, and the use of deep learning and its applications in the domain. The course will also operate as a graduate-level seminar with weekly readings, summarizations, and discussions of recent papers.



Co-financed by the European Union









### Learning outcomes

By the end of the course, participants will:

- Be familiar with fundamental concepts and applications in computer vision and graphics.
- Grasp the principles of state-of-the art deep neural networks.
- Gain knowledge of high-level vision tasks, such as object recognition, scene recognition, face detection and human motion categorization.
- Gain knowledge of high-level graphics tasks, such as composite image generation, style transfer, motion reconstruction, and motion synthesis.
- Develop practical skills necessary to build highly-accurate, advanced computer vision and graphics applications



Co-financed by the European Union Connecting Europe Facility





Participants will explore the latest developments in neural network research and deep learning models that are enabling highly accurate and intelligent computer vision and graphics systems.





### **Syllabus (Computer Vision)**

L02 Learning from Images: Deep learning for image classification and object detection.

L03 Learning from Videos: Deep learning for video classification.

L04 Feature Extraction: Deep learning for feature extraction and face recognition.

L05 Semantic Understanding: Deep learning for semantic segmentation, visualizing networks, impainting, saliency detection.

L06: Creative applications: Photo collections: style and style, style transfer.

L07: Vision->Graphics: Computer vision as inverse computer graphics, Novel image synthesis – compositional image generation.



**Co-financed by the European Union** Connecting Europe Facility



# **Syllabus (Computer Graphics)**

- ion L08 From 2D to 3D: 3D meshes and point clouds.
- L09 Inverse graphics in practice: Generation (Audio synthesis -Audio/2D/3D images and pixel processing: Load and stored images/3D data, audio in the coding environment they use. 3D labeling/classification
  - ic L10 Creative Applications: Generative networks, generating faces, landscapes, portraits, Sketches, denoising.
- and L11 Motion: Motion capture, character animation, and synthesis (style transfer, retargeting, control), deep reinforcement learning for physics-based animation and authoring.
- L12 (neural) rendering, physics, materials, virtual reality.
  - L13 Advanced Topics in Deep Learning: Levels of supervision; Adversarial training, open problems.





## **Teaching methodology**

Weekly lectures, discussions of practical examples and (unsupervised) lab activities where the active learning element is encouraged and supported. Weekly or bi-weekly recitation and discussion on recent papers, with students' presentations. Students would be strongly guided to view all topics presented and discussed with a critical eye.



Co-financed by the European Union









### Prerequisite

Attended the MAI612 Machine Learning course would be very helpful.







Knowledge of a high-level programing language, and experience in programming with Python.





### Assessment

- Student paper presentations (15%); •
- Programming assignments (35%);
- Final course project and presentation (50%)

To qualify one must:

- Hand in all assignments •
- Achieve at least 50% overall



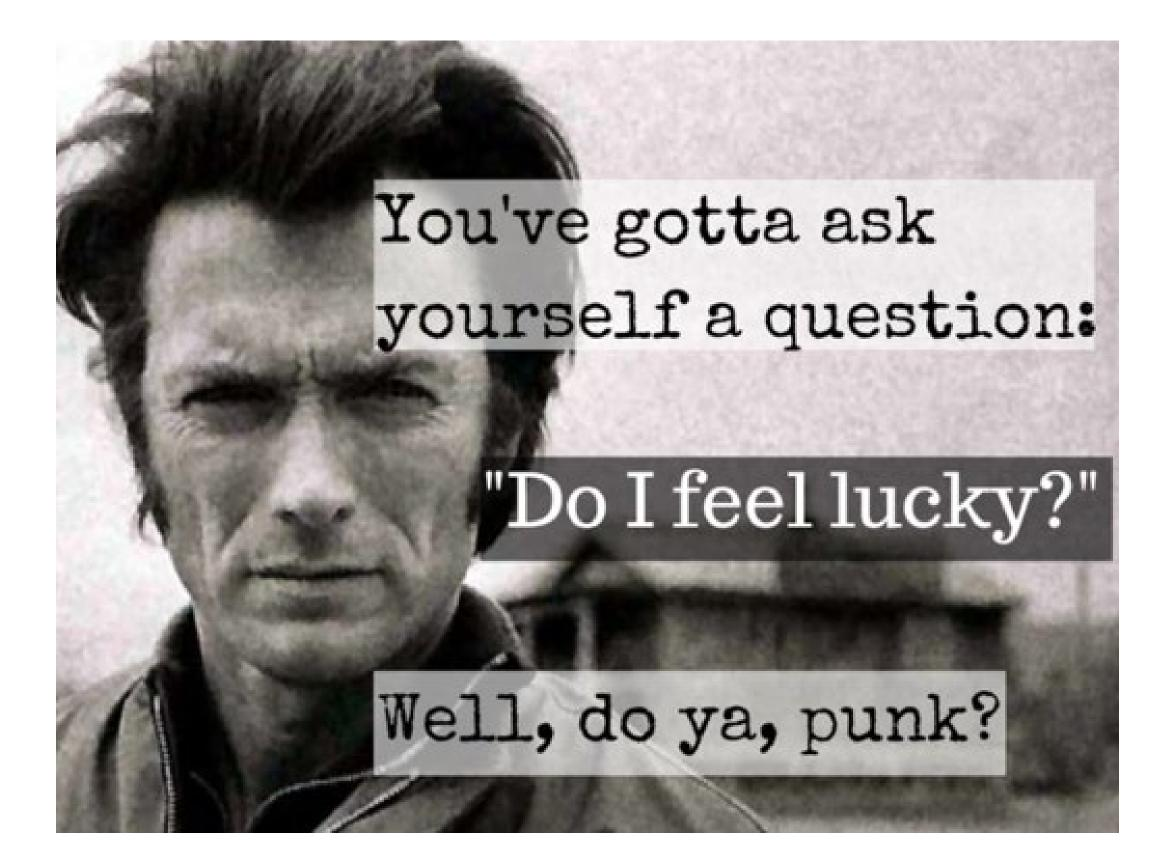
Co-financed by the European Union Connecting Europe Facility







#### **MAI645** - Machine Learning for Graphics and Computer Vision (8 ECTS)





Co-financed by the European Union Connecting Europe Facility




Let's keep it simple: if you are caught cheating, you will get a zero for the entire course (not just the assignment).






### MAI645 - Machine Learning for Graphics and Computer Vision (8 ECTS)

# **Bibliography**



#### Deep Learning

by Ian Goodfellow, Yoshua Bengio, Aaron Courville, MIT Press, 2016



**Techniques & Applications** by Steve Holden, Clanrye International, 2019




Co-financed by the European Union

Connecting Europe Facility



# **Computer Vision: Advanced**



## Pattern Recognition and Machine Learning

by Christopher Bishop, Springer, 2016





**Computer Vision:** *Introduction* 

**com•put•er vi•sion** /kəm'pyoodər vı3n/ *n.* seeks to u can do.

It is an interdisciplinary scientific field that deals with how computers can gain high-level understanding from digital images or videos.

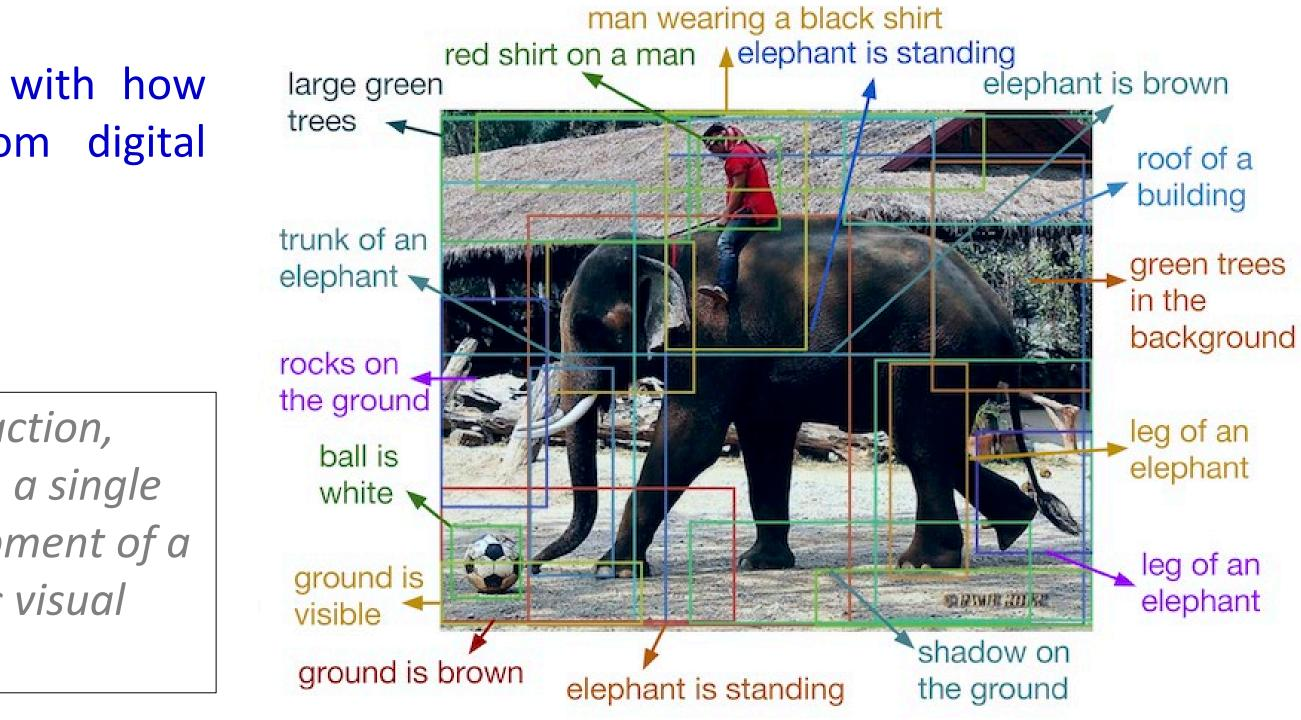
It is the **center block** of robotic intelligence!

Computer vision is concerned with the automatic extraction, analysis and understanding of useful information from a single image or a sequence of images. It involves the development of a theoretical and algorithmic basis to achieve automatic visual understanding.



**Co-financed by the European Union** Connecting Europe Facility

#### comeputer viesion /kem'pyooder vign/ n. seeks to understand and automate tasks that the human visual system



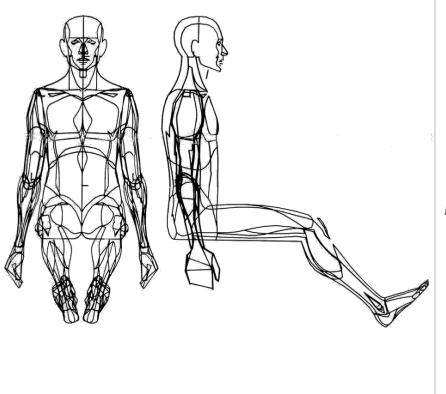




**Computer Graphics:** Introduction

**comeputer grapheics** /kem'pyooder 'grafiks/ *n*. The use of computers to synthesize and manipulate **visual information**.

The creation, storage and manipulation of models and images. Such models come from diverse and expanding set of fields including physical, biological, mathematical, artistic, and conceptual/abstract structures.

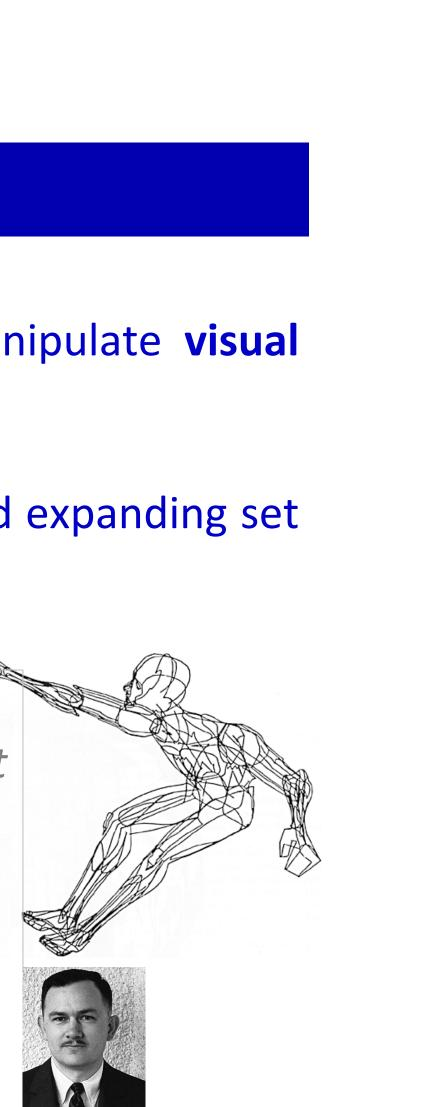


Perhaps the best way to define computer graphics is to find out what it is not. It is not a machine. It is not a computer, nor a group of computer programs. It is not the know-how of a graphic designer, a programmer, a writer, a motion picture specialist, or a reproduction specialist.

Computer graphics is all these – a consciously managed and documented technology directed toward **communicating information** accurately and descriptively." Computer Graphics, by William A. Fetter, 1966



**Co-financed by the European Union** Connecting Europe Facility

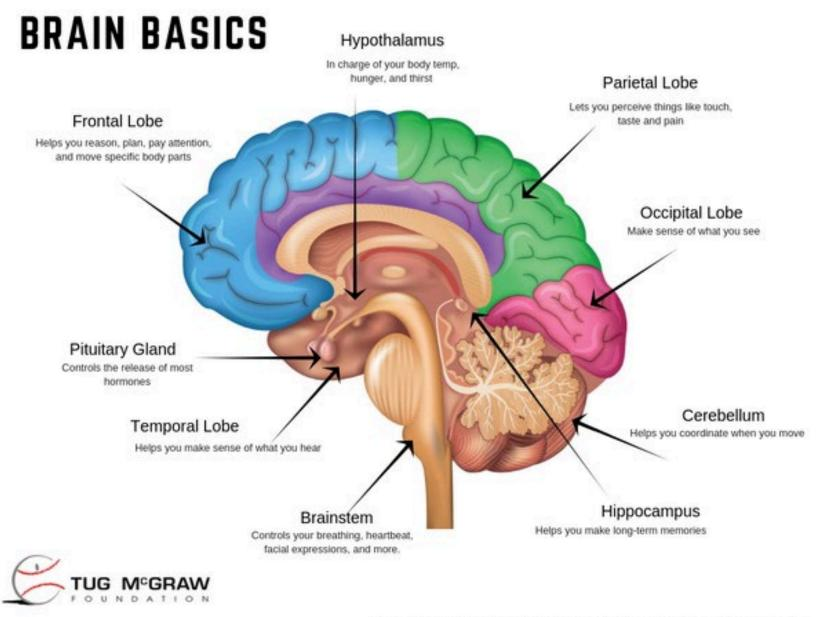






#### **Computer Vision:** Why Visual Information?

About 30% of brain dedicated to visual processing...



Sources: Duke Medicine, John Hopkins Mayo Clinic, National Cancer Institute, WebMD



Co-financed by the European Union

Connecting Europe Facility



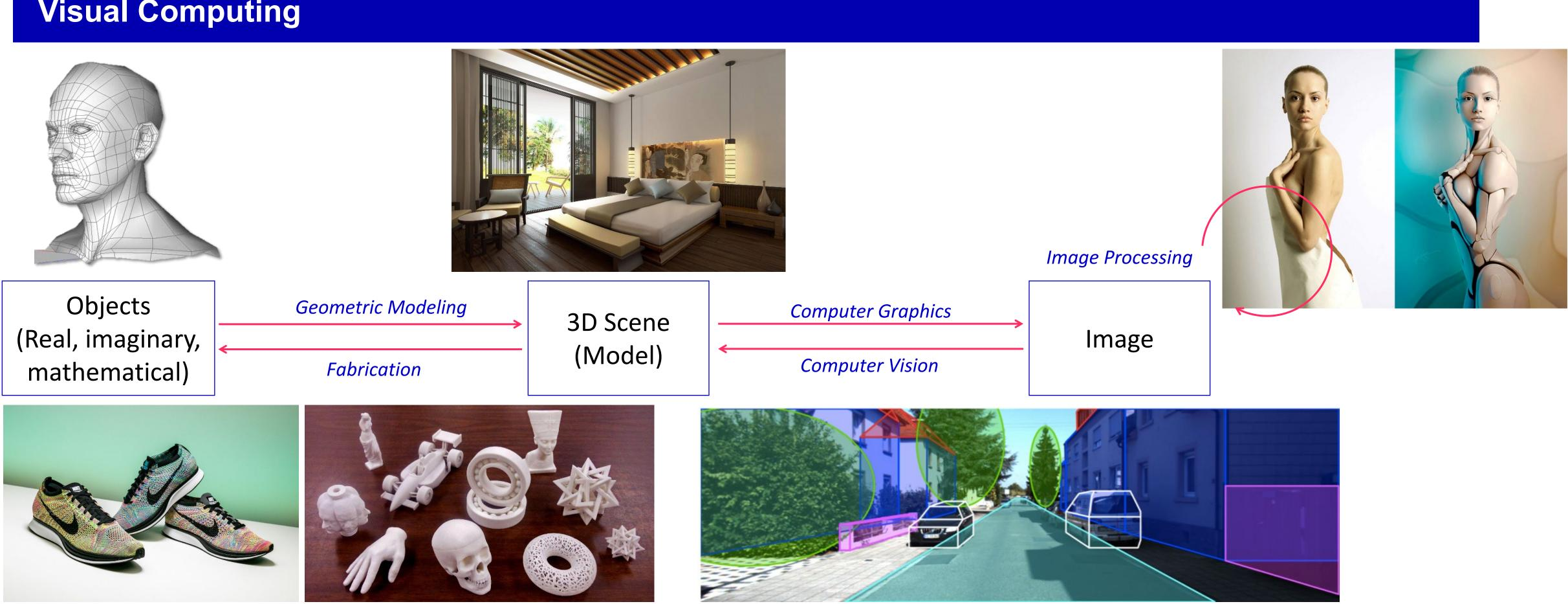


### • ...eyes are highest-bandwidth port into the head!





#### **Visual Computing**





Co-financed by the European Union **Connecting Europe Facility** 





**Problems** in computer vision and graphics

# How do we gain insights from the visual data?

- apparent from looking at the raw data.  $\rightarrow$  Manually
- detect objects, or generate new images. Some examples of machine learning techniques applied to visual data are
- a human expert validate or interpret the results, especially when dealing with complex or novel problems.



Visualization: One of the simplest and most effective ways to gain insights from visual data is to create visual representations of the data, such as plots, charts, and maps. This allows you to see patterns, trends, and outliers in the data that might not be

Image Processing: For image data, techniques such as image segmentation, feature extraction, and pattern recognition can be used to extract meaningful information from the images. -> Automatic, handcrafted feature extraction, supervised

Machine Learning: Machine learning algorithms can be used to analyze visual data and identify patterns, classify images, convolutional neural networks (CNNs), object detection, and image recognition. -> Automatic, supervised/unsupervised

Human-in-the-loop: Human interpretation is still important when it comes to visual data, and it's always a good idea to have





#### **Hubel and Wiesel**

- David Hubel and Torsten Wiesel were neurobiologists from Harvard Medical School
- They conducted an experiment that revealed several secrets of the human vision ۲ system. In particular, the experiment was conducted in the 1950s and 1960s, and it involved recording the activity of individual neurons in the primary visual cortex of cats and monkeys. They used a slide projector to show specific patterns and noted that specific patterns stimulated activity in specific parts of the brain. They systematically created a map of the visual cortex with these experiments.
- This experiment was very important in the field of computer vision because it provided crucial insights into the way the brain processes visual information.
- The researchers found that these neurons responded selectively to specific features in the visual scene, such as edges and lines, and that they were organized into a complex, hierarchical network.
- This research laid the foundation for the development of models of visual processing and computer vision
- Won 2 Nobel prizes





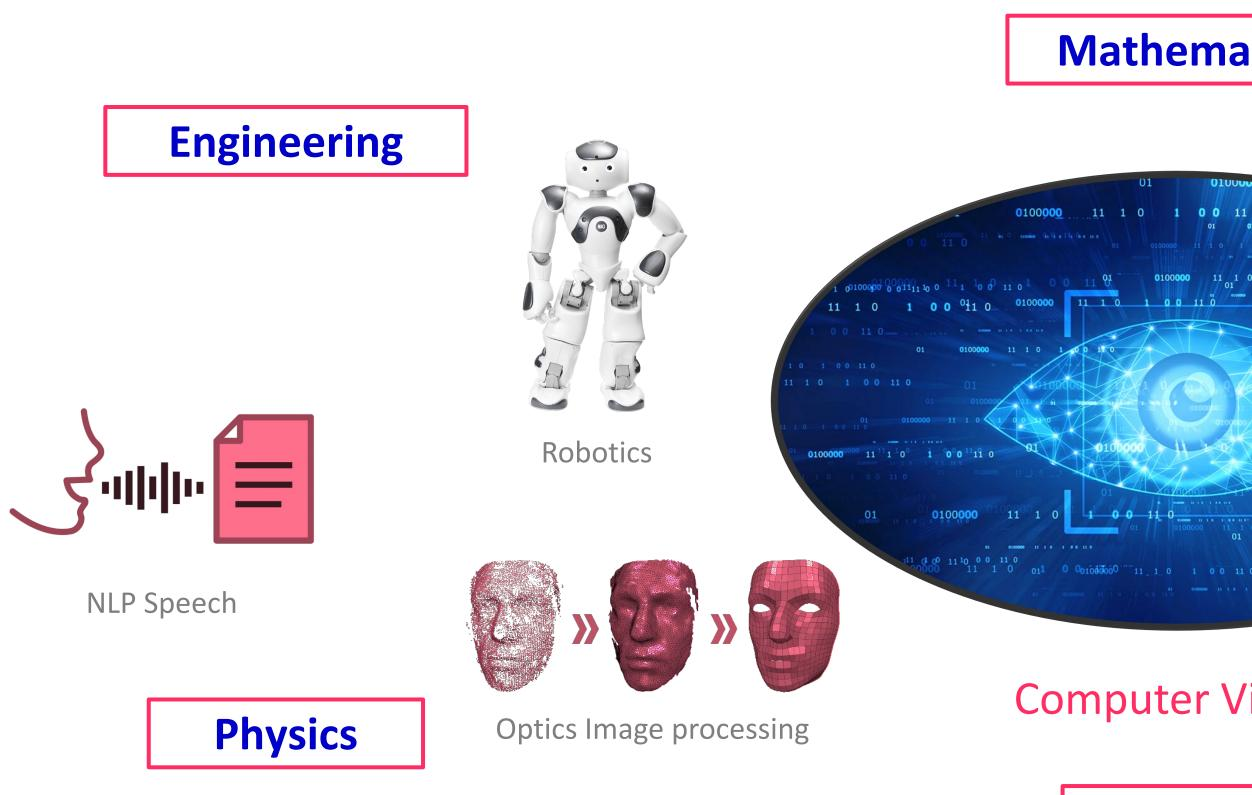
Major Results: Visual cortex cells are sensitive to the orientation of edges but insensitive to their position







#### Few Decades Later...





Co-financed by the European Union Connecting Europe Facility

#### **Mathematics**

#### **Computer science** 7 Artificial Intelligence 1 0 0 11 0 0100000 11 1 0 1 0 0 11 0 ---------Machine Learning \_\_\_\_\_ Deep Learning $\overline{}$ Algorithms for Optimization Artificial Intelligence Algorithms Optimization

#### **Computer Vision**





Neuroscience

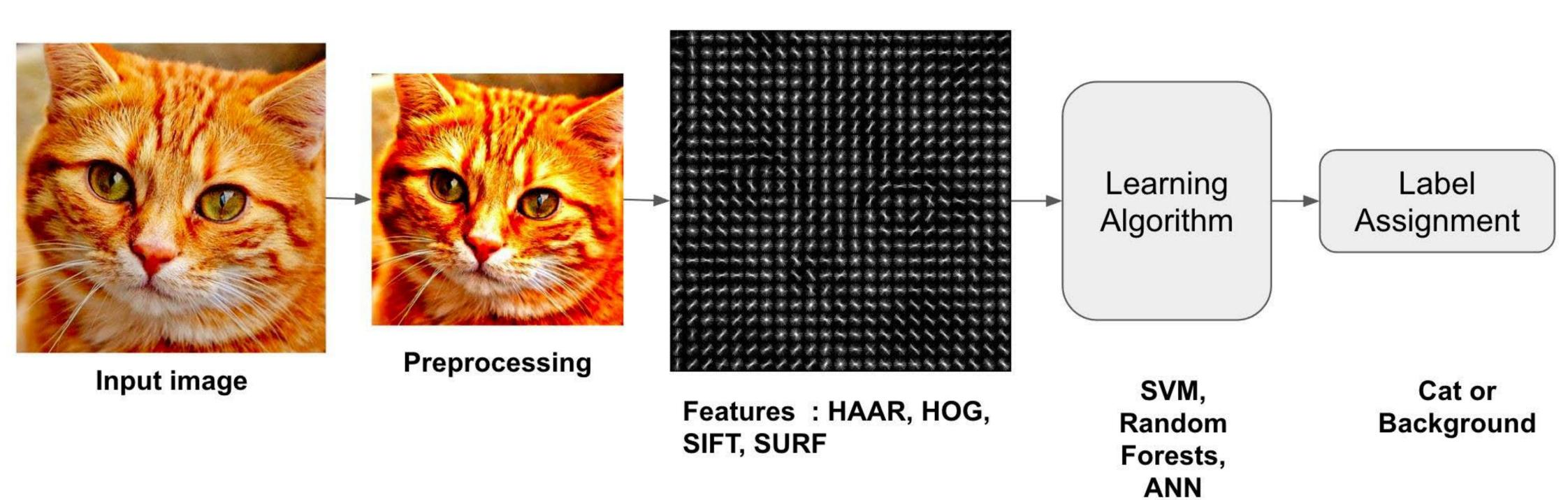


**Psychology** 





#### **Computer Vision:** *Pre 2012*





Co-financed by the European Union

Connecting Europe Facility





#### **Computer Vision:** *Modern techniques*



Input image



Open the box



Co-financed by the European Union

Connecting Europe Facility



#### **Deep Learning**

Cat or Background

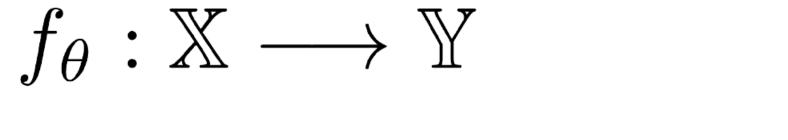








#### **Goal: Learn a Parametric Function**



 $\theta$ : function parameters, these are learned

 $\mathbb{X}$  : source domain

Examples:

Image Classification:

Image Synthesis:

 $f_{\theta}: \mathbb{R}^{w \times h \times c} \longrightarrow \{0\}$  $w \times h \times c$ : image dimensions  $f_{\theta}: \mathbb{R}^n \longrightarrow \mathbb{R}^{w \times h \times c}$ n: latent variable count  $w \times h \times c$ : image dimensions



Co-financed by the European Union Connecting Europe Facility

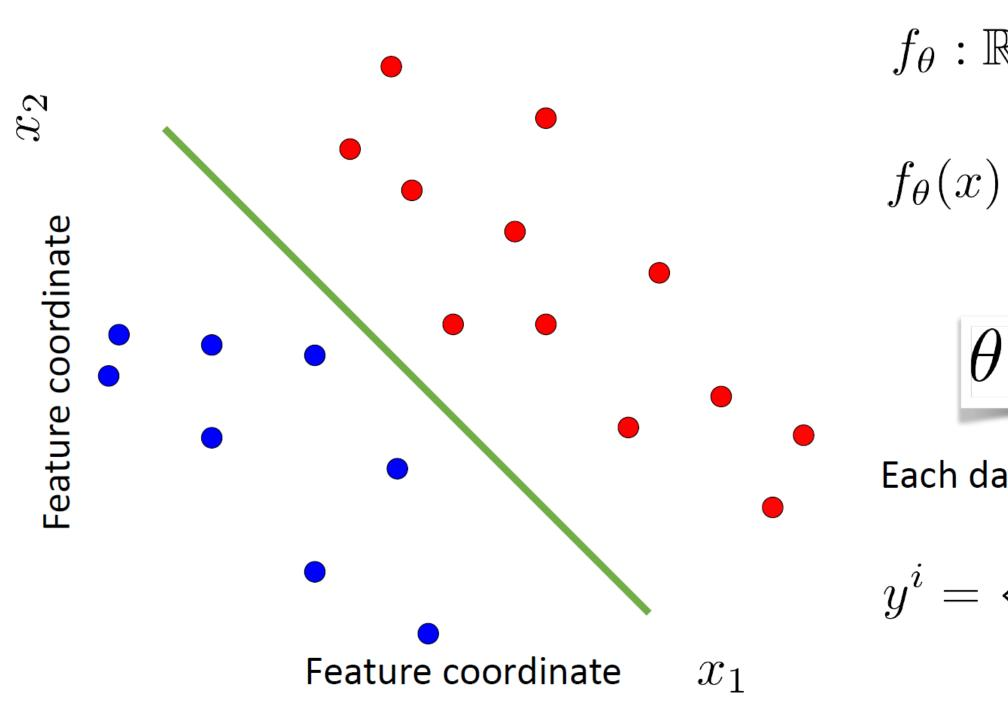
#### Y: target domain

$$\{0,1,\ldots,k-1\}$$
s  $_k$ : class count





#### **Goal: Learn a Parametric Function**





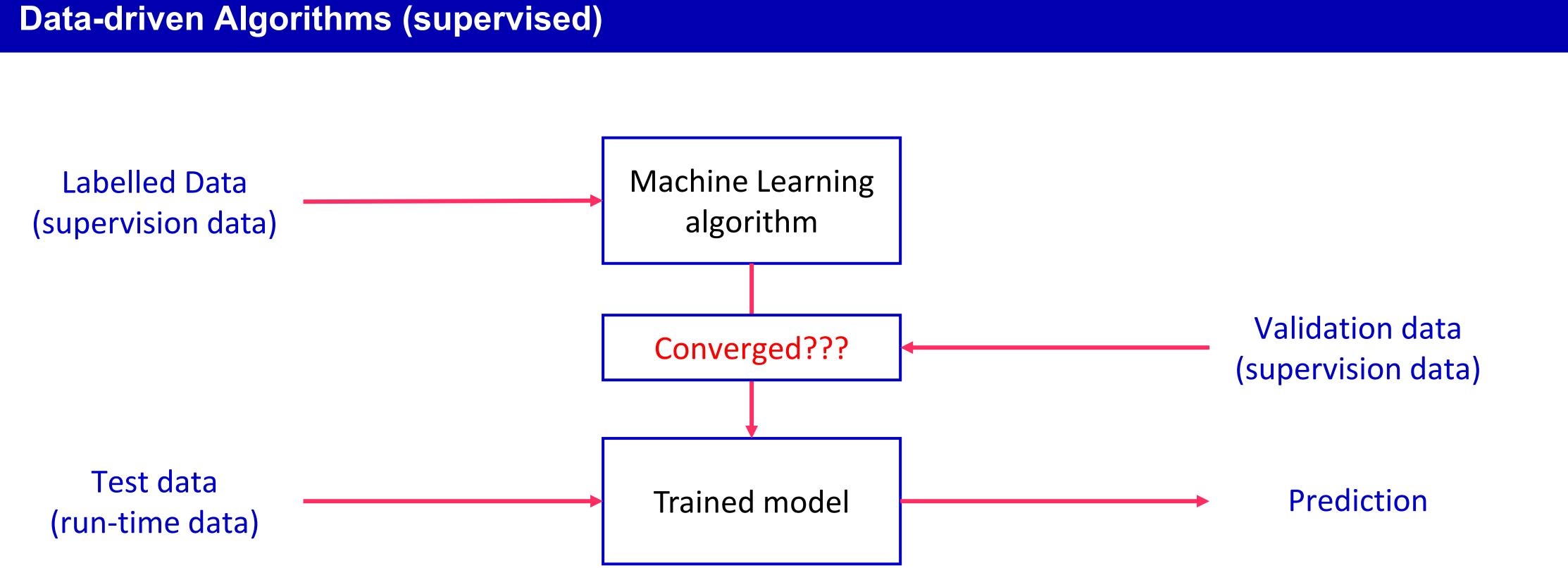
$$\mathbb{R}^n \longrightarrow \{0, 1\}$$
$$= \begin{cases} 1 & \text{if } wx + b \ge 0\\ 0 & \text{if } wx + b < 0 \end{cases}$$

$$P = \{w, b\}$$

Each data point has a class label:







#### Implementation Practice: Training: 70%; Validation: 15%; Test 15%



Co-financed by the European Union Connecting Europe Facility





#### **Data-driven Algorithms (supervised)**

One way to check if a model is converging is to monito during training.

- One common approach is to plot the performance metric (e.g. accuracy, mean squared error) on the validation dataset after each iteration or epoch of training. If the model is converging, you would expect to see the performance metric improve as training progresses, and eventually plateau or converge to a stable value.
- Another way to check for convergence is to check the change in the parameters of the model, if the change is below a certain threshold, it's a good indication that the model has converged.
- Another way to check convergence is to check the change in the loss function if it's below a certain threshold, it's a good indication that the model has converged.
- It's worth noting that an overfitting model will have high accuracy on the training set but low accuracy on validation set, so it's important to use both training and validation set to check for convergence.

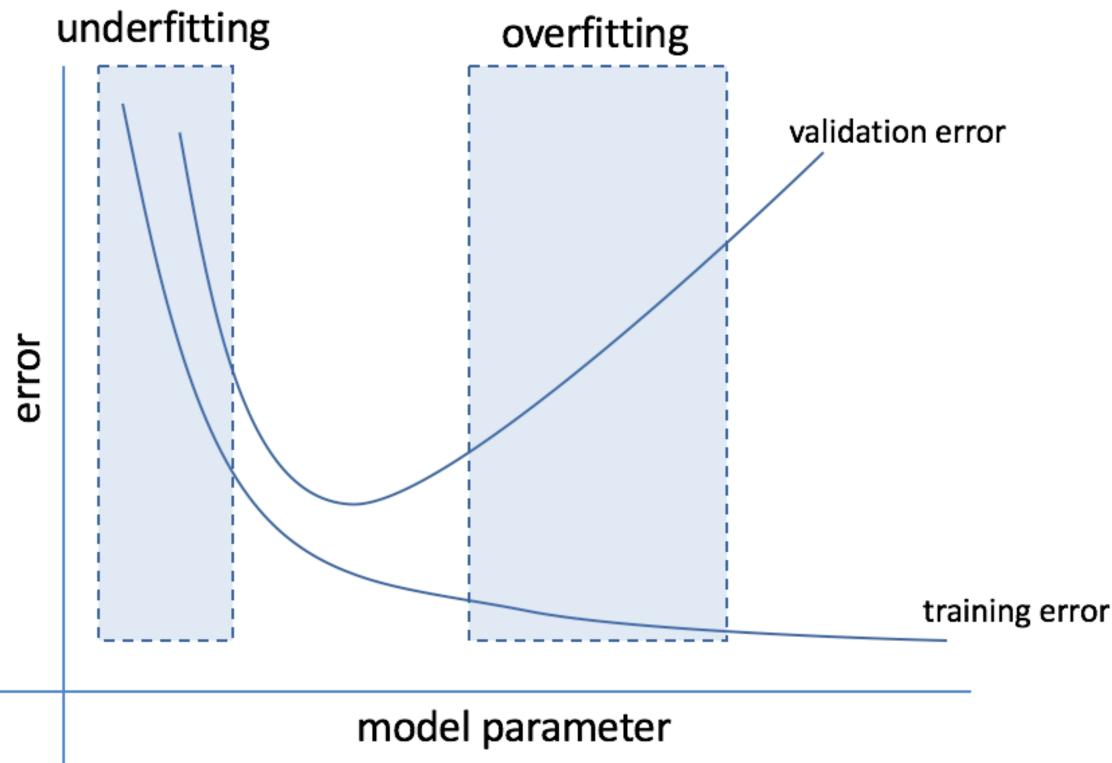


One way to check if a model is converging is to monitor the performance of the model on the validation dataset





#### **Training versus Validation Loss/Accuracy**

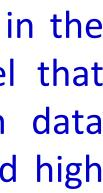


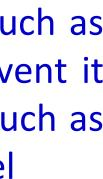


Co-financed by the European Union Connecting Europe Facility

- In machine learning, underfitting and overfitting refer to the cases where a model is not able to capture the underlying patterns in the data correctly.
- **Underfitting** occurs when a model is too simple and cannot capture the complexity of the data. This results in a model that has poor performance on both the training and validation datasets. It can be identified by having a high bias and low variance.
- **Overfitting**, occurs when a model is too complex and fits the noise in the data, rather than the underlying patterns. This results in a model that performs well on the training data but poorly on new, unseen data (validation or test set). It can be identified by having a low bias and high variance.
- One way to mitigate overfitting is to use regularization techniques (such as L1 or L2 regularization) to constrain the model's complexity and prevent it from fitting the noise in the data. Another way is to use techniques such as early stopping, dropout, or bagging to reduce the variance of the model

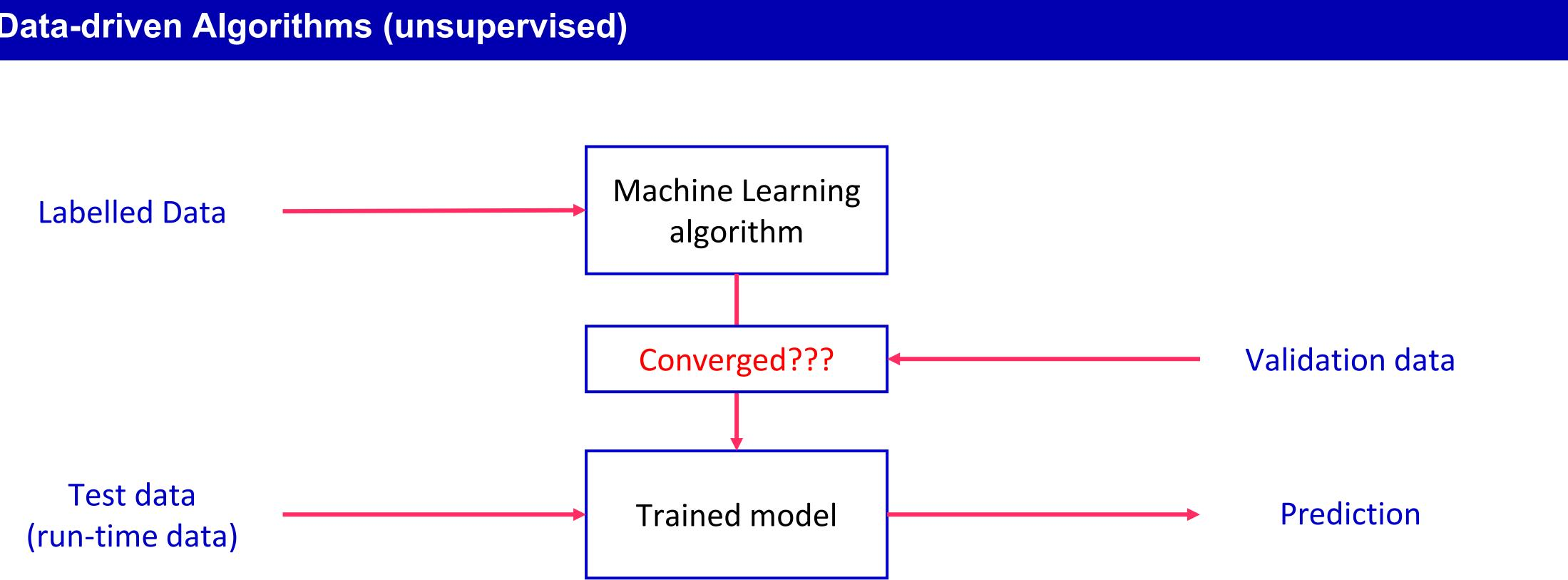








#### **Data-driven Algorithms (unsupervised)**



#### Implementation Practice: Training: 70%; Validation: 15%; Test 15%

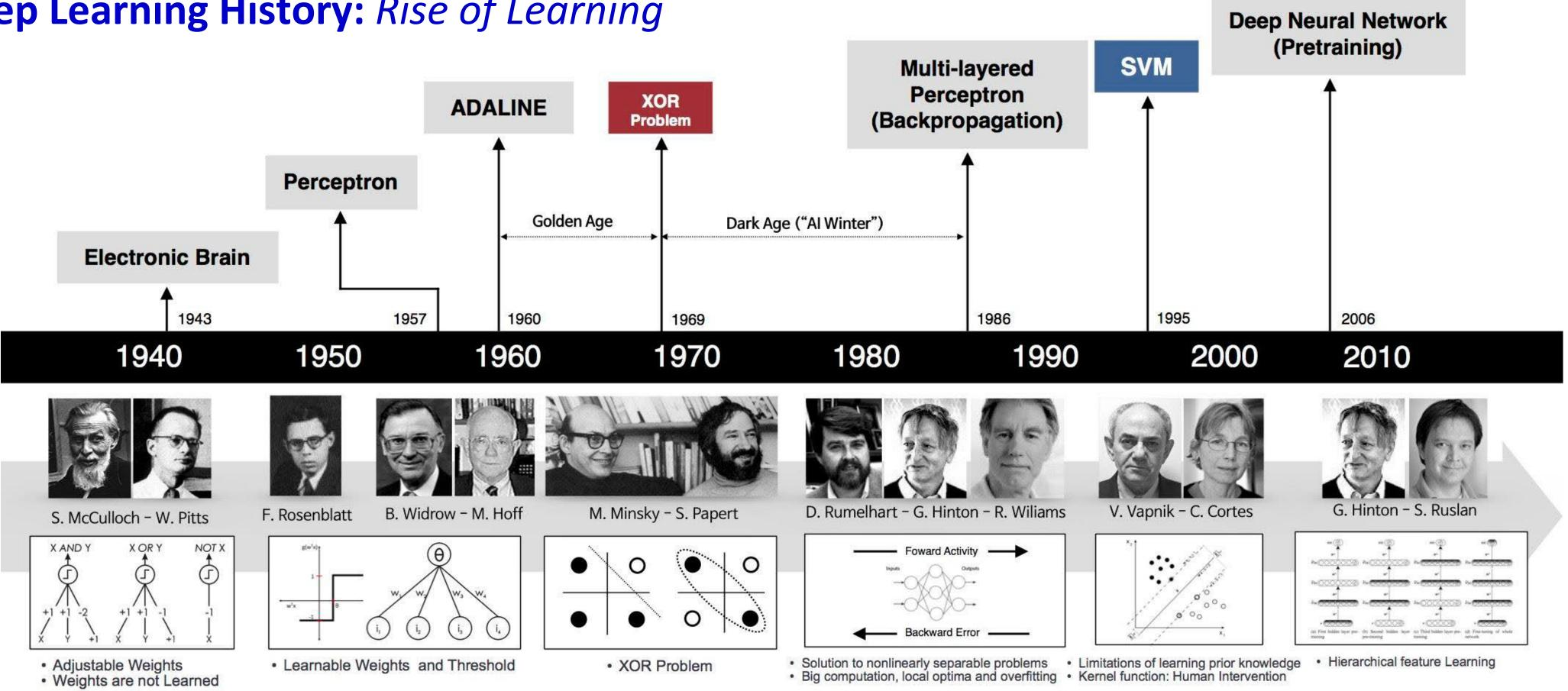


Co-financed by the European Union Connecting Europe Facility





### **Deep Learning History:** *Rise of Learning*





Co-financed by the European Union

**Connecting Europe Facility** 

#### http://beamlab.org/deeplearning/2017/02/23/deep\_learning\_101\_part1.html





What's changed? Why Now?

#### Many of the core concepts for deep learning were in place by the 80s or 90s, so what happened in the past 6-8 years that changed things?

deep learning revolution:

- Deep learning is a furnace that needs a lot of fuel to keep burning, and we finally have enough fuel.
- data.
- things like ReLU have alleviated the vanishing gradient problem



#### Though there are many factors, the two most crucial components appear to be availability of massive labeled data sets and GPU computing. Here's a run down of factors that seem to have had a role in the

• Appearance of large, high-quality labeled datasets - Data along with GPUs probably explains most of the improvements we've seen.

• Massively parallel computing with GPUs - It turns out that neural nets are actually just a bunch of floating point calculations that you can do in parallel. It also turns out that GPUs are great at doing these types of calculations. The transition from CPU-based training to GPU-based has resulted in massive speed ups for these models, and as a result, allowed us to go bigger and deeper, and with more

Backprop-friendly activation functions - The transition away from saturating activation functions like tanh and the logistic function to





#### What's changed? Why Now?

#### Many of the core concepts for deep learning were in place by the 80s or 90s, so what happened in the past 6-8 years that changed things?

deep learning revolution:

- the depth and flexibility of the network
- about low-level details like gradients and GPU management.
- larger networks without (or with less) overfitting
- percentage of your loss function.



Co-financed by the European Union Connecting Europe Facility

#### Though there are many factors, the two most crucial components appear to be availability of massive labeled data sets and GPU computing. Here's a run down of factors that seem to have had a role in the

• Improved architectures - Resnets, inception modules, and Highway networks keep the gradients flowing smoothly, and let us increase

• Software platforms - Frameworks like tensorflow, theano, chainer, and mxnet that provide automatic differentiation allow for seamless GPU computing and make protoyping faster and less error-prone. They let you focus on your model structure without having to worry

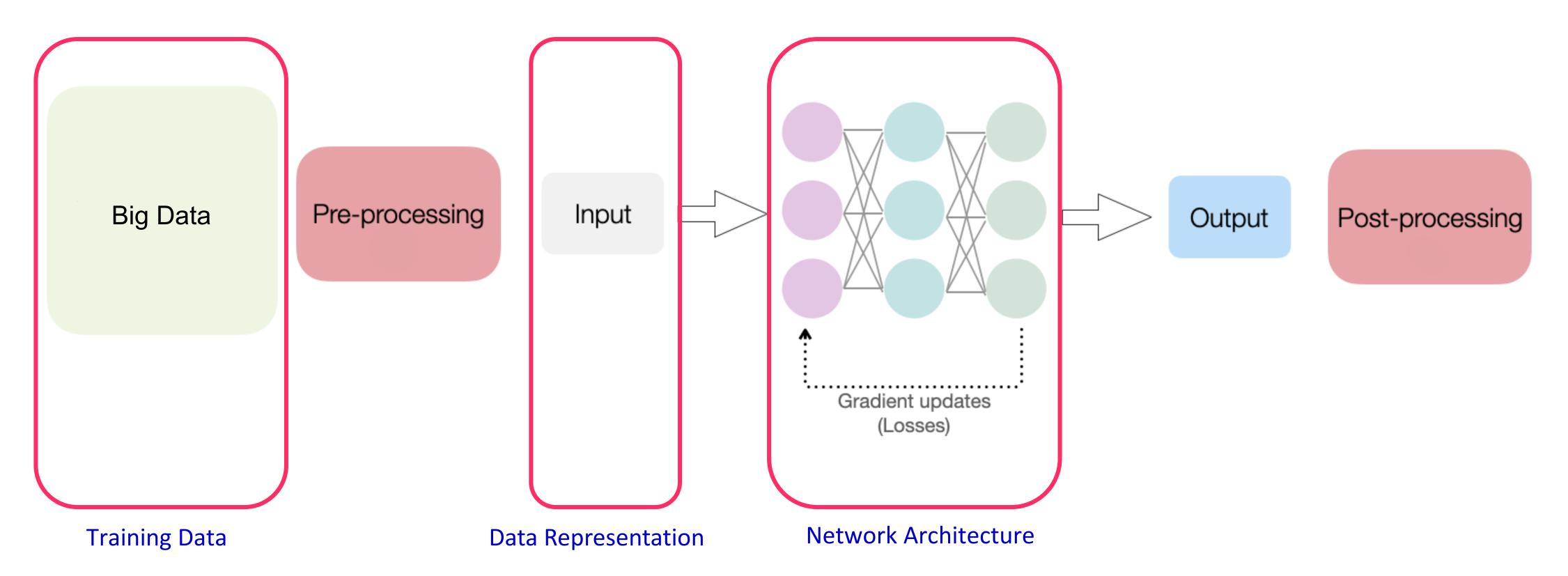
• New regularization techniques - Techniques like dropout, batch normalization, and data-augmentation allow us to train larger and

Robust optimizers - Modifications of the SGD procedure including momentum, RMSprop, and ADAM have helped eek out every last





#### A common machine (deep) learning architecture





Co-financed by the European Union

**Connecting Europe Facility** 





#### **Data is the New Currency**

## Synthetic data

- Generative model + photo-realistic rendering
- **Object geometry + physical simulation**
- Object geometry + synthetic materials + realistic simulations •

### **Real data**

- Collected from images, scans, mocap sessions
- Collected using specialized equipments (e.g., light-field, pressure gloves)








#### **Big Visual Data**

#### Billions of photos: Google street view





Co-financed by the European Union

Connecting Europe Facility

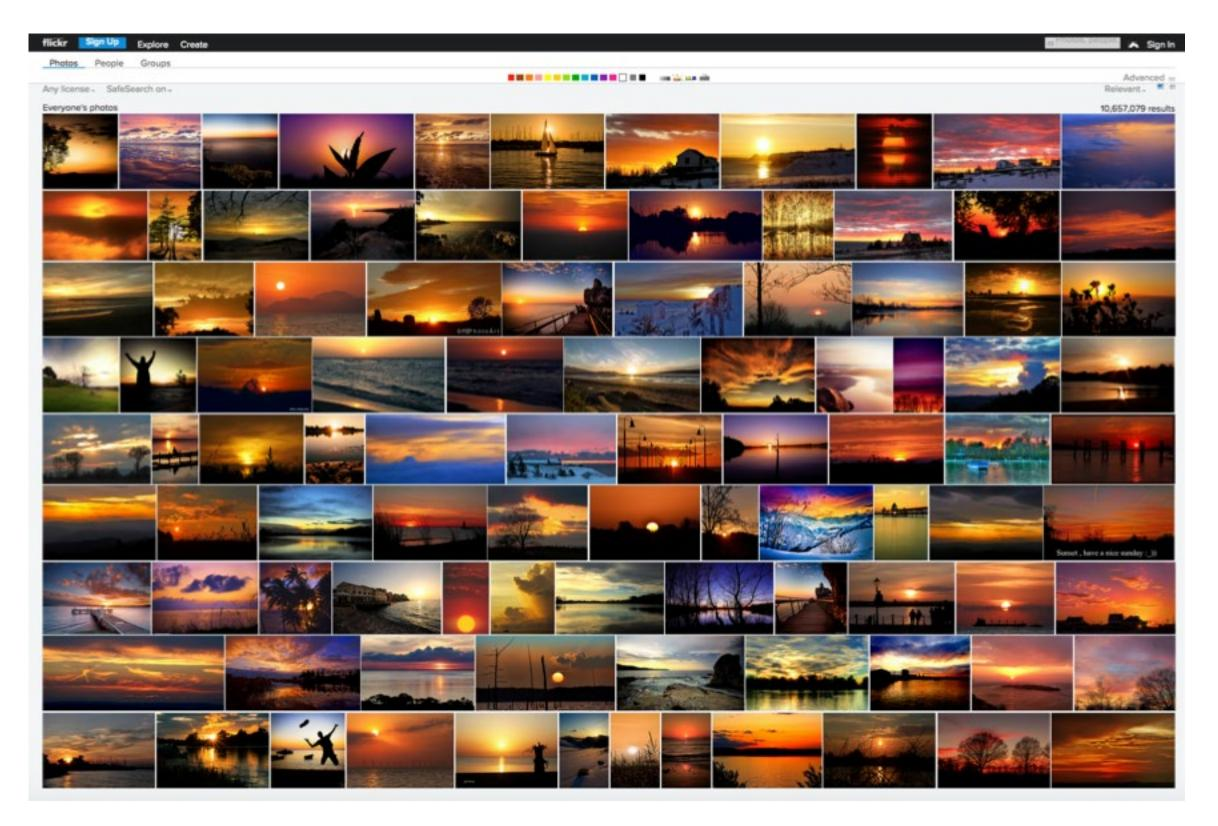






#### **Big Visual Data**

#### Billions of photos: Flickr





Co-financed by the European Union

Connecting Europe Facility





#### **Big Visual Data**

#### Billions of photos: Facebook





Co-financed by the European Union

Connecting Europe Facility



# MAI4CAREU

Master programmes in Artificial Intelligence 4 Careers in Europe

#### **Big Visual Data**

#### Billions of videos: YouTube



Funny Cats Compilation [Most See] Funny Cat Videos Ever Part 1 by Forget Your Sadness 1 year ago • 54,660,672 views My current Youtube Network: http://pixellabnetwork.com/en/creators/ Feel free to apply for a Youtube Partnership. Check out other ... HD

#### Ultimate cat vines compilation - Funny cats compilation

by OkiDokiVines 2 months ago • 6,704,907 views Ultimate cat vines compilation - Funny cats compilation In this video, I show popular Vine videos featuring cats. This is the longest ... HD

#### Funny cats and babies playing together - Cute cat & baby compilation

by Tiger Productions 8 months ago • 46,012,220 views Cats can be very ignorant and mean but these cats are something special. Just look how all this kitties like to play with babies. HD

#### Funny cats annoying owners - Cute cat compilation

by Tiger Productions 9 months ago • 5,133,601 views Cats are funny and cute but sometimes they can be a real pain in the neck :P Soo annoying and destructive! They break lamps ... HD









Co-financed by the European Union

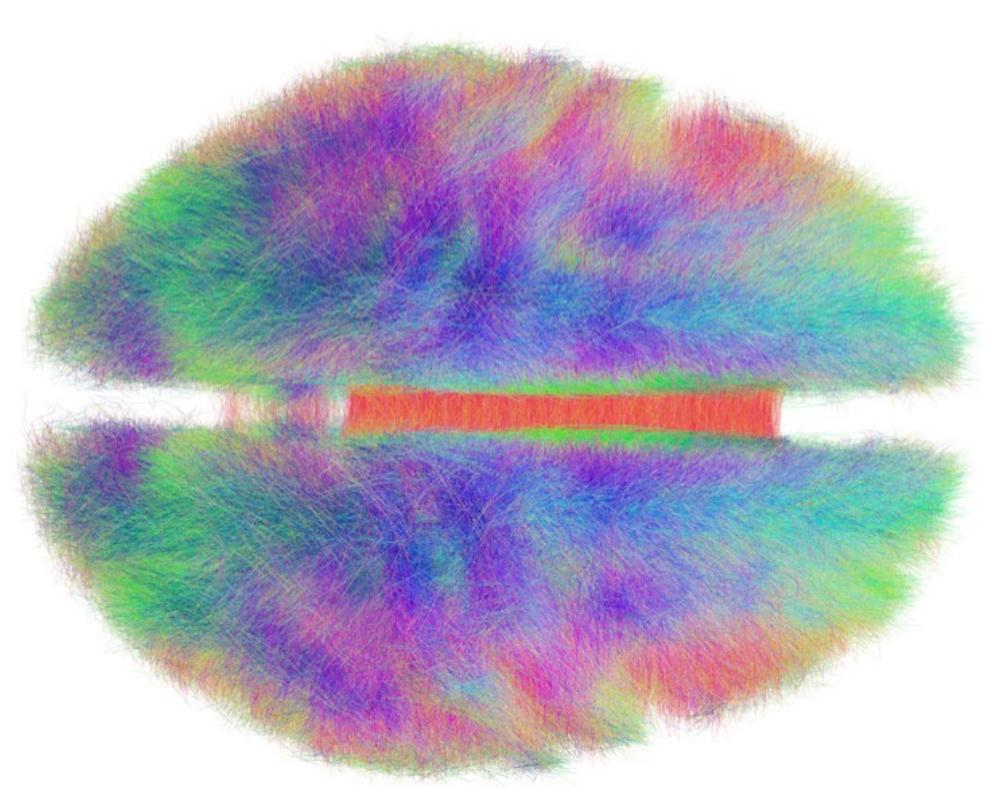
**Connecting Europe Facility** 





# **Big Visual Data**

### Medical imaging: photos or volumetric data












# **Big Visual Data**

#### New sensors: depth (Kinect), stereo cameras





Co-financed by the European Union

Connecting Europe Facility

### New displays: VR headsets (Oculus Rift, Microsoft Hololens)









### **Big Visual Data**

### Autonomous devices: cars, quadcopters











**Problems** in computer vision and graphics

# How do we process all the data efficiently?

- **Data pre-processing:** Before the data can be processed, it should be pre-processed to remove outliers, noise, and missing values. It should also be normalized or standardized to ensure that all features are on the same scale. This can help to reduce the amount of data that needs to be processed and increase the accuracy of the results.
- **Data augmentation:** Data augmentation is a technique that creates new training examples by applying random transformations to existing images. This can increase the size of the training dataset and reduce overfitting.
- Batch Processing: Batch processing is the practice of processing a large dataset in smaller chunks, or "batches", rather than all at once. This can help to reduce the memory requirements and computational time required for processing the data.
- Parallel Processing: Modern computer vision algorithms can be computationally intensive, and parallel processing can help to speed up the processing time. This can be done by using multiple CPU cores, GPUs or cloud services.
- **Transfer Learning:** Transfer learning is a technique where a pre-trained model is fine-tuned on a new dataset, rather than training a new model from scratch. It reduces the amount of data and computational resources required to train a new model.
- **Compression:** Compression techniques can be applied to the data to reduce the file size and make it easier to transfer and store. This can be done by using lossless or lossy compression.



**Co-financed by the European Union** Connecting Europe Facility





# Which data is considered good for training a deep network?

- Large quantity: Training a deep network requires a large dataset to ensure that the network has enough examples to learn from.
- **High quality:** The data should be accurate, relevant, and unbiased. The training data should also be representative of the problem you're trying to solve.
- **Diversified:** The data should be diverse and cover a wide range of variations of the problem (near the boundary edges). This is especially important if you are dealing with images, videos, or audio data.
- Labeled: The data should be labeled, meaning that it has been annotated with the correct output or class, to train the deep network.
- **Pre-processed:** The data should be pre-processed to remove outliers, noise, and missing values. It should also be normalized or standardized to ensure that all features are on the same scale.
- **Balanced:** The data should be balanced, meaning that it should have roughly the same number of examples for each class. If the data is imbalanced, it can lead to the network being biased towards the majority class.



Data that is considered good for training a deep network typically has the following characteristics:





## **Data Importance**

During World War II, fighter planes would come back from battle with bullet holes. The Allies initially sought to strengthen the most commonly damaged parts of the planes to increase combat survivability.

A mathematician, Abraham Wald, pointed out that perhaps the reason certain areas of the planes weren't covered in bullet holes was that planes that were shot in certain critical areas did not return. This insight led to the armor being re-enforced on the parts of returning planes where there were no bullet holes.

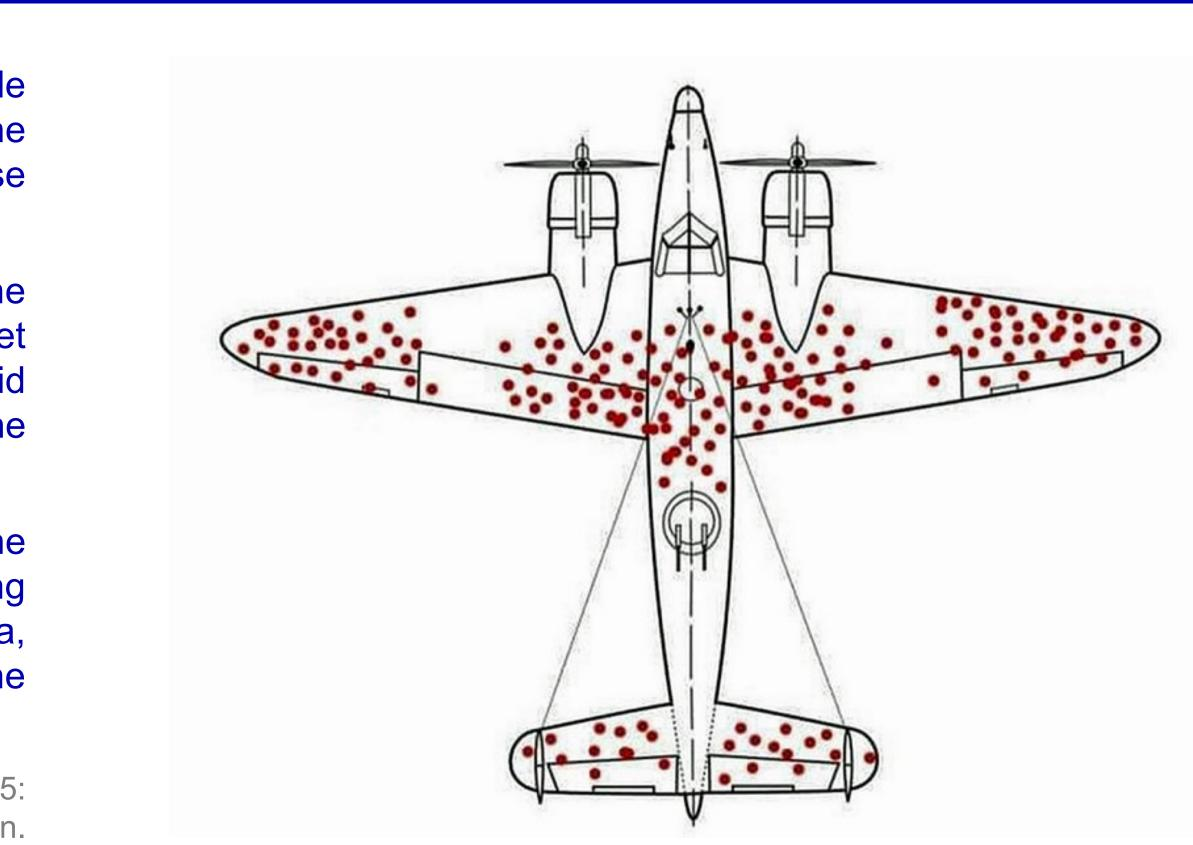
The story behind the data is arguably more important than the data itself. This shows that the reasons why we are missing certain data may be more meaningful than the available data, itself. In questions of aircraft design, don't only listen to what the evidence says, listen also to what is not being said.

Wallis, W. Allen (1980). "The Statistical Research Group, 1942-1945: Rejoinder". Journal of the American Statistical Association.



Co-financed by the European Union

Connecting Europe Facility









### **Learned Features**

# Before

- Handcrafted feature extraction, e.g., edges or corners (hand-crafted)
- Mostly with linear models (PCA)

# Now

- End-to-end
- Move away from hand-crafted representations



Co-financed by the European Union **Connecting Europe Facility** 





# Learned Loss

# Before

- Evaluation came after
- It was a bit optional
  - You might still have a good algorithm without a good way of quantifying it •

# Now

- It is essential and build-in
- If the loss is not good, the result is not good
- (Extensive) Evaluation happens automatically

# While still much is left to do, this makes graphics much more reproducible







What is Special about Computer Vision and Graphics?

- **1. Regular data structure** and easy to parallelize (e.g., image translation)
- 2. Many sources of input data model building (e.g., images, scanners, motion capture)
- 3. Many sources of synthetic data can serve as supervision data (e.g., rendering, animation)
- 4. Many problems in generative models and need for user-control









# Main Challenges and Scope for Innovation

- **1. Representation:** How is the data organized and structured?
- **2. Training data:** Is it synthetic or real, or mixed?
- **3.** User control: End-to-end or in small steps?
- **4. Loss functions:** Hand-crafted or learned from data?







# There are several popular deep learning networks that are used in computer vision and graphics, e.g.,:

- segmentation tasks. CNNs are designed to process data with a grid-like topology, such as an image.
  - Convolutional Neural Networks (CNNs) are a type of deep learning algorithm that are particularly well-suited for designed to mimic the way the brain processes visual information.
  - or class that corresponds to the image.



**Convolutional Neural Networks (CNNs):** These are widely used for image classification, object detection, and semantic

image recognition and processing. They are inspired by the structure of the visual cortex in the human brain and are

CNNs consist of multiple layers of interconnected nodes, called neurons, that are each connected to a small subset of the input image. The neurons in each layer extract different features of the image, and the final output is a label

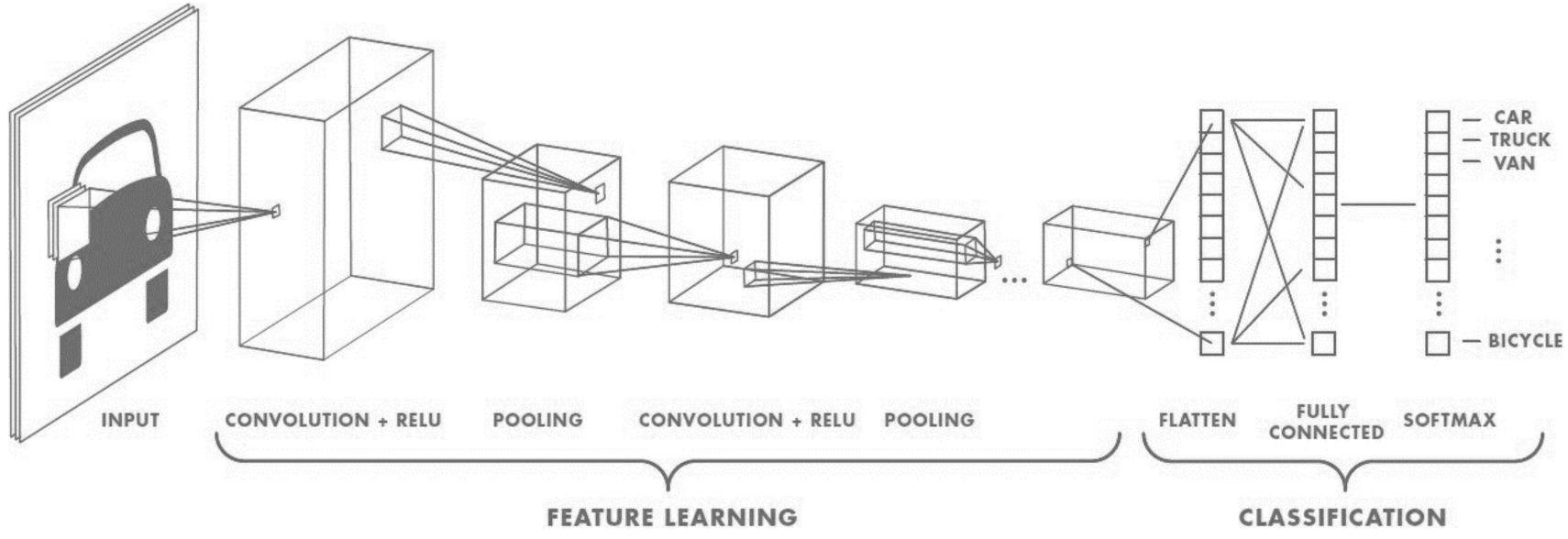
CNNs are widely used in **computer vision** tasks such as **object detection**, image classification, and image generation. They are also used in graphics for tasks such as super-resolution, style transfer, and image-to-image translation.





# There are several popular deep learning networks that are used in computer vision and graphics, e.g.,:

segmentation tasks. CNNs are designed to process data with a grid-like topology, such as an image.





**Convolutional Neural Networks (CNNs):** These are widely used for image classification, object detection, and semantic





# There are several popular deep learning networks that are used in computer vision and graphics, e.g.,:

- the sequence to the next.
  - useful for tasks that involve understanding context or relationships between different parts of the input.
  - scenes it contains.
  - music.



Co-financed by the European Union

**Recurrent Neural Networks (RNNs):** These are used for tasks that involve sequential data, such as video analysis and natural language processing. RNNs can process sequential data by looping the network to allow information to flow from one step of

• Recurrent Neural Networks (RNNs) are a type of deep learning algorithm that are particularly well-suited for processing sequential data, such as time series or natural language. They differ from traditional feedforward neural networks in that they have a "memory" component, allowing them to maintain information about previous inputs. This makes them

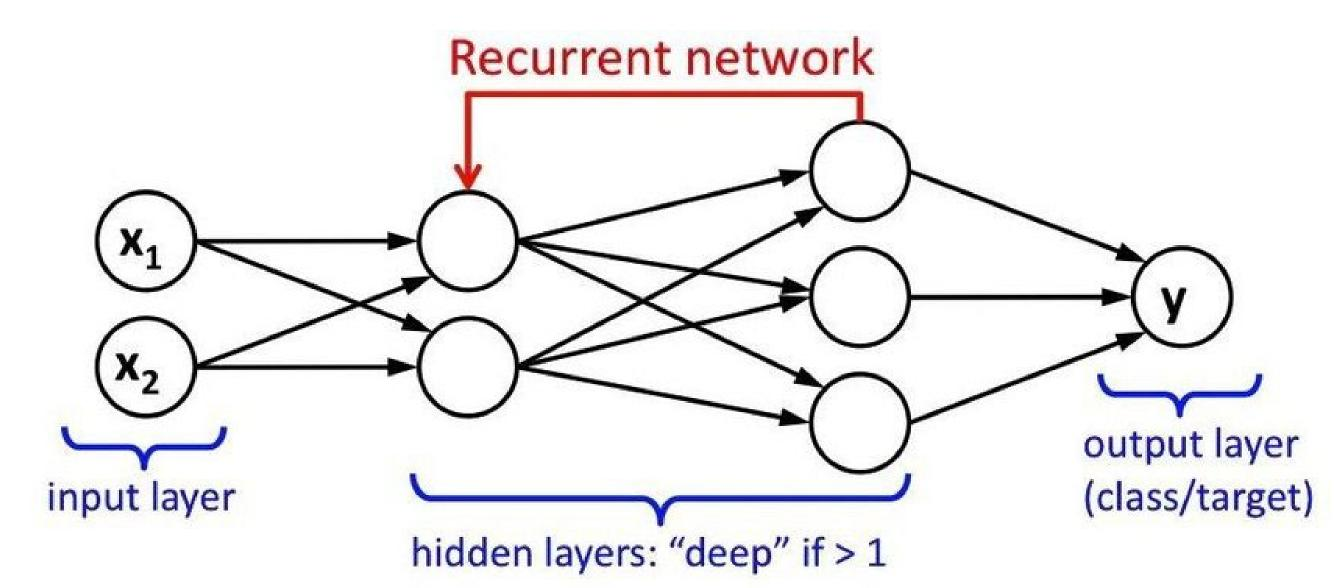
In **computer vision**, RNNs are used in tasks such as **video action recognition**, where the network needs to understand the temporal context of the video frames in order to correctly identify the action being performed. They are also used in image captioning, where the network generates a natural language description of an image based on the objects and

In graphics, RNNs are used to generate sequential data, such as video frames or text, by modeling the underlying probability distributions of the data. For example, they can be used to generate realistic animations or to compose





the sequence to the next.





Co-financed by the European Union Connecting Europe Facility

# There are several popular deep learning networks that are used in computer vision and graphics, e.g.,:

**Recurrent Neural Networks (RNNs):** These are used for tasks that involve sequential data, such as video analysis and natural language processing. RNNs can process sequential data by looping the network to allow information to flow from one step of





# There are several popular deep learning networks that are used in computer vision and graphics, e.g.,:

- that work together to generate new, realistic images.

  - high-resolution versions of low-resolution images.
  - realistic characters.



Co-financed by the European Union

**Generative Adversarial Networks (GANs):** GANs are a class of neural networks that are used for generative tasks such as image synthesis, super-resolution and style transfer. They consist of two neural networks, a generator and a discriminator,

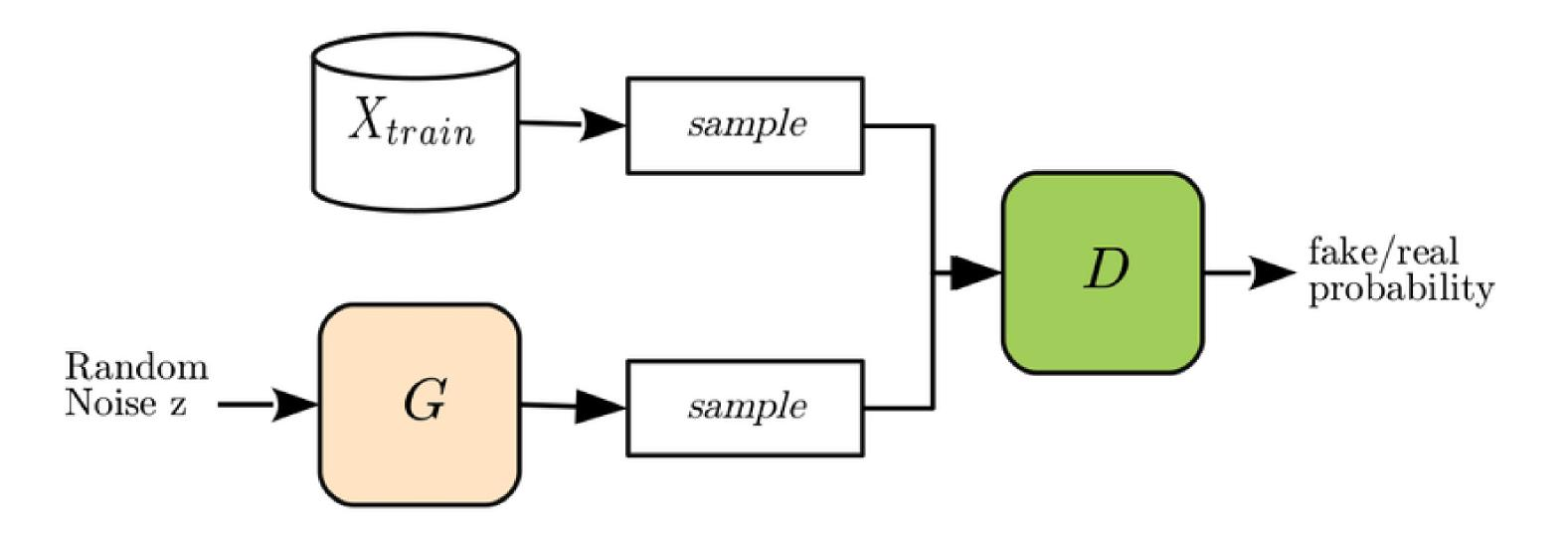
• GANs are a type of deep learning algorithm that are used to generate new, previously unseen data that is similar to a given dataset. They consist of two main components: a generator network and a discriminator network. The generator network generates new data, while the discriminator network attempts to distinguish the generated data from the original dataset. The two networks are trained together in an adversarial manner, with the generator network trying to produce data that can fool the discriminator, and the discriminator trying to correctly identify the generated data. In computer vision, GANs are used to generate new images, such as realistic photos of faces or objects that do not exist in the real world. They can also be used for tasks such as super-resolution, where the network is trained to generate

In graphics, GANs are used to generate realistic images, videos, and animations. They have been applied in various areas such as creating realistic 3D models, generating realistic textures, creating realistic virtual environments, and





together to generate new, realistic images.





# There are several popular deep learning networks that are used in computer vision and graphics, e.g.,:

Generative Adversarial Networks (GANs): GANs are a class of neural networks that are used for generative tasks such as image synthesis, super-resolution and style transfer. They consist of two neural networks, a generator and a discriminator, that work





# There are several popular deep learning networks that are used in computer vision and graphics, e.g.,:

- unsupervised manner.
  - data. They consist of two main components: an encoder, which maps the input data to a lower-dimensional discarding the less important information.
  - computer vision tasks, such as object recognition or segmentation.
  - compact representation of images that can be used for tasks such as image-to-image translation.



Co-financed by the European Union

Autoencoder: Autoencoder are a type of neural network that are used for unsupervised learning tasks, such as dimensionality reduction, feature learning, and anomaly detection. Autoencoder can learn a compact representation of the input data in an

• Autoencoders are a type of neural network that is designed to learn a compact, efficient representation of the input representation, and a decoder, which maps the lower-dimensional representation back to the original input. The goal of training an autoencoder is to learn a representation that captures the most important features of the input data while

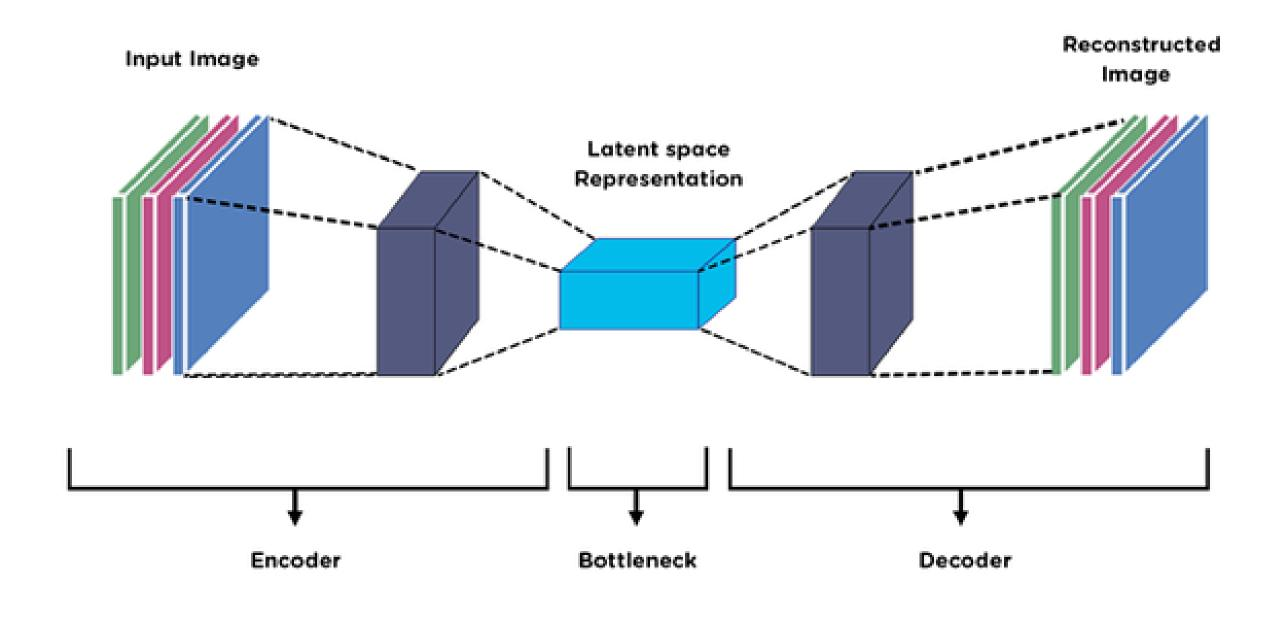
In **computer vision**, autoencoders are used to learn a compact representation of images that can be used for tasks such as image compression, denoising, and anomaly detection. They can also be used as a pre-training step for other

In graphics, autoencoders are used to learn a compact representation of 3D models, textures, and animations, which can be used for tasks such as compression, style transfer, and data-driven animation. They can also be used to learn a





unsupervised manner.





# There are several popular deep learning networks that are used in computer vision and graphics, e.g.,:

Autoencoder: Autoencoder are a type of neural network that are used for unsupervised learning tasks, such as dimensionality reduction, feature learning, and anomaly detection. Autoencoder can learn a compact representation of the input data in an





# There are several popular deep learning networks that are used in computer vision and graphics, e.g.,:

- neural networks. ResNet is widely used for image classification and object detection tasks.
  - and flow directly to deeper layers in the network.
  - In **computer vision**, ResNets have been widely used for image classification, object detection, and semantic segmentation tasks. They have shown to achieve state-of-the-art performance on many benchmark datasets.
  - realistic characters and environments.



Co-financed by the European Union Connecting Europe Facility

**ResNet:** ResNet stands for Residual Network, it's a CNN architecture that addresses the problem of vanishing gradients in deep

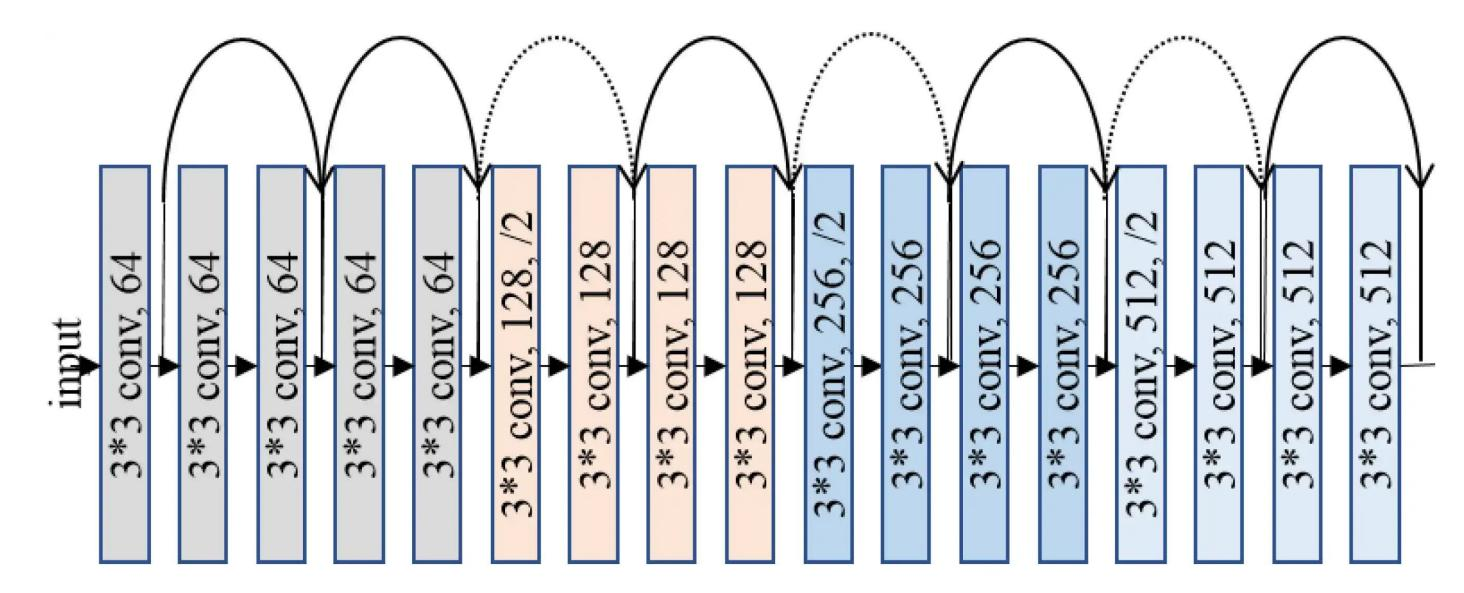
Residual Networks (ResNets) are a type of convolutional neural network that were first introduced in 2015. They were designed to address the problem of vanishing gradients, which occurs when training deep neural networks. In a traditional neural network, the error signal that is propagated through the network during training can become very small as it flows through many layers, making it difficult to train the network effectively. ResNets address this problem by introducing a new architecture called the "residual block," which allows the error signal to bypass one or more layers

In graphics, ResNets are used to generate realistic images, videos and animations. They are used for tasks such as image-to-image translation, style transfer and super-resolution. They have been also used in generative models to generate 3D models, textures, and animations, and they have been applied in video game industry to create more





**ResNet:** ResNet stands for Residual Network, it's a CNN architecture that addresses the problem of vanishing gradients in deep neural networks. ResNet is widely used for image classification and object detection tasks.





There are several popular deep learning networks that are used in computer vision and graphics, e.g.,:





# Other very popular deep learning networks used in computer vision

medical imaging, where the goal is to segment specific structures within an image.

applications.

Mask R-CNN: Mask R-CNN is a variant of Faster R-CNN, an object detection network. Mask R-CNN adds an

generate images with high-level semantic control.

helps to detect object at different scales by building a pyramid of features with different resolutions.



- **U-Net:** U-Net is a fully convolutional network (FCN) that is used for image segmentation tasks. It is widely used in
- **YOLO:** YOLO (You Only Look Once) is a real-time object detection system. It's a single neural network that can detect multiple objects in an image, and it's widely used in self-driving cars, security systems, and other real-time
- additional branch for predicting an object mask in parallel with the existing branch for bounding box recognition.
- **SPADE:** SPADE (Semantic Image Synthesis with Spatially-Adaptive Normalization) is a GAN architecture that can
- FPN: FPN stands for Feature Pyramid Network, it's a CNN architecture that is used for object detection task, it





# **Deep learning in character animation**

deep learning networks used in character animation include:

- Motion capture is a technique that uses sensors to track the motion of a person and translate it to a digital character. Deep learning algorithms can be used to improve the accuracy of motion capture by analyzing the sensor data and inferring the movement of the body parts.
- Autoencoder-based models can be used to generate realistic human motion. They can be trained to encode the motion data of a human performer and then decode it to generate new, natural-looking motion for a digital character.
- Generative models such as GANs or Variational Autoencoder (VAE) can be used to generate realistic animations of characters or creatures. They can learn the distribution of the motion data and can generate new motion data with high level of realism.
- Inverse kinematics is a technique used to calculate the movements of a character's joints to achieve a specific end effector position. Deep learning models can be used to predict the inverse kinematics of a character, making animation more natural and efficient.
- **Neural rendering** is a technique that uses deep learning to generate photorealistic images of characters. It can be used to create high-quality animation, video game characters, and other digital content.



Deep learning has been used in various ways to create realistic and expressive character animation. Some popular



# MAI4CAREU

Master programmes in Artificial Intelligence 4 Careers in Europe

# **Deep Learning Today**



A cat sitting on a suitcase on the floor



A cat is sitting on a tree branch



A woman is holding a cat in her hand



Two people walking on the beach with surfboards



A tennis player in action on the court



A person holding a computer mouse on a desk

### Scene understanding



Co-financed by the European Union **Connecting Europe Facility** 









# **Deep Learning Today**






CAT

# GRASS, CAT, TREE, SKY

### Semantic Segmentation



Co-financed by the European Union **Connecting Europe Facility** 



DOG, DOG, CAT

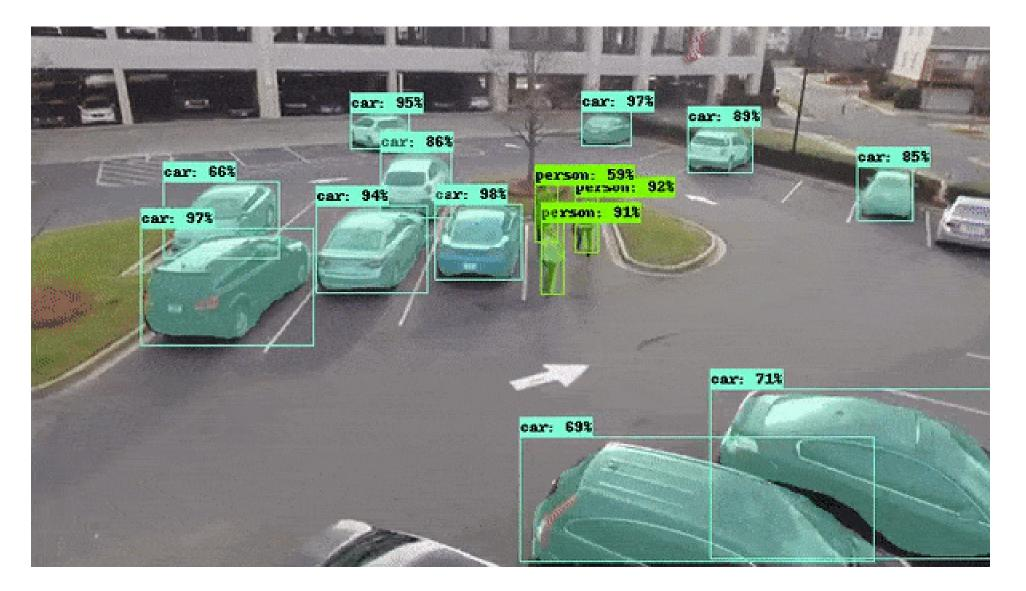


# DOG, DOG, CAT





# **Deep Learning Today**

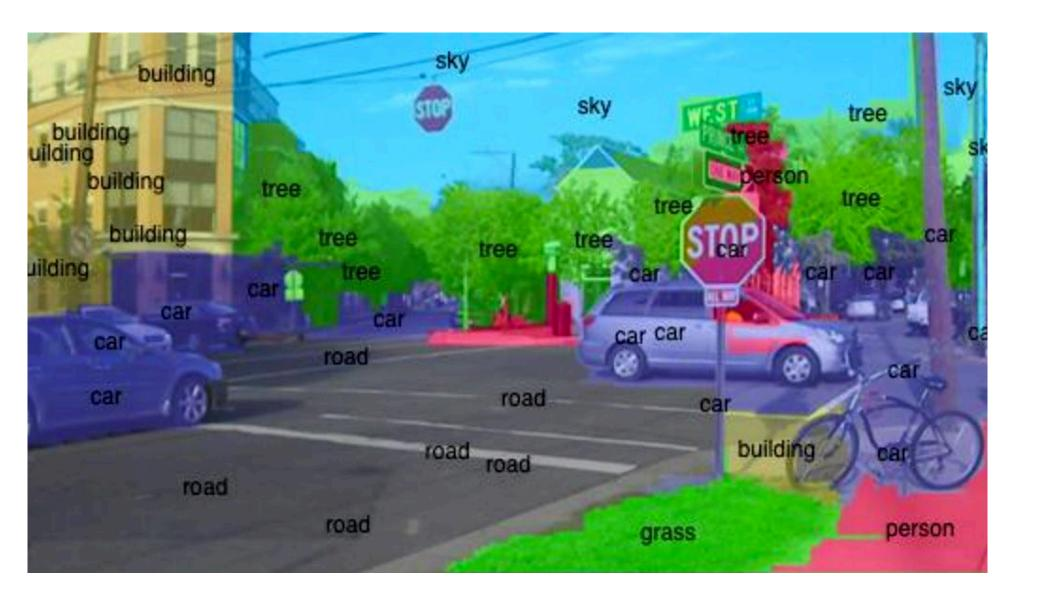


### **Object detection**



Co-financed by the European Union

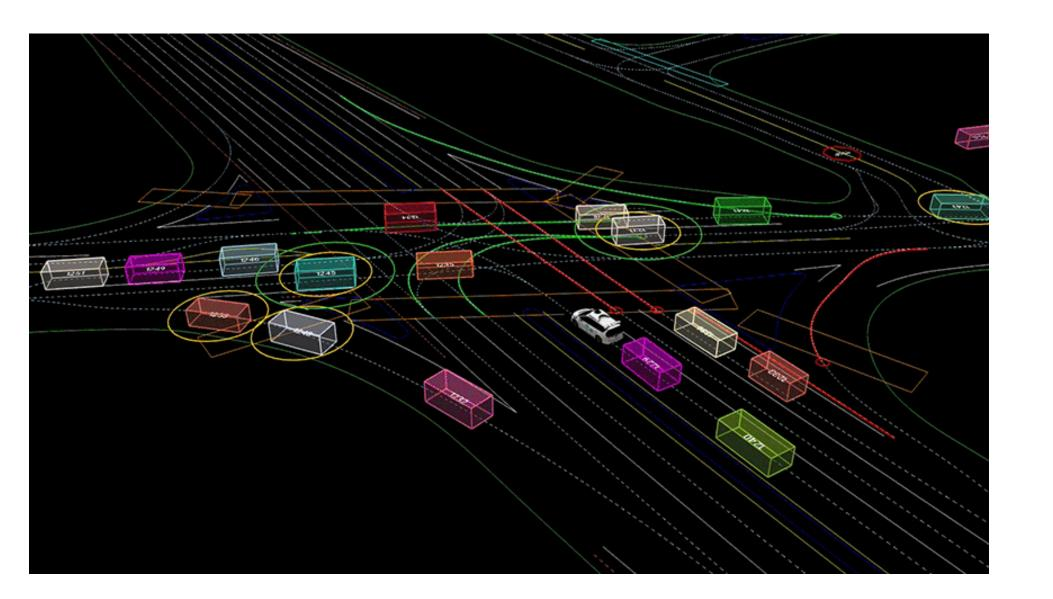
Connecting Europe Facility







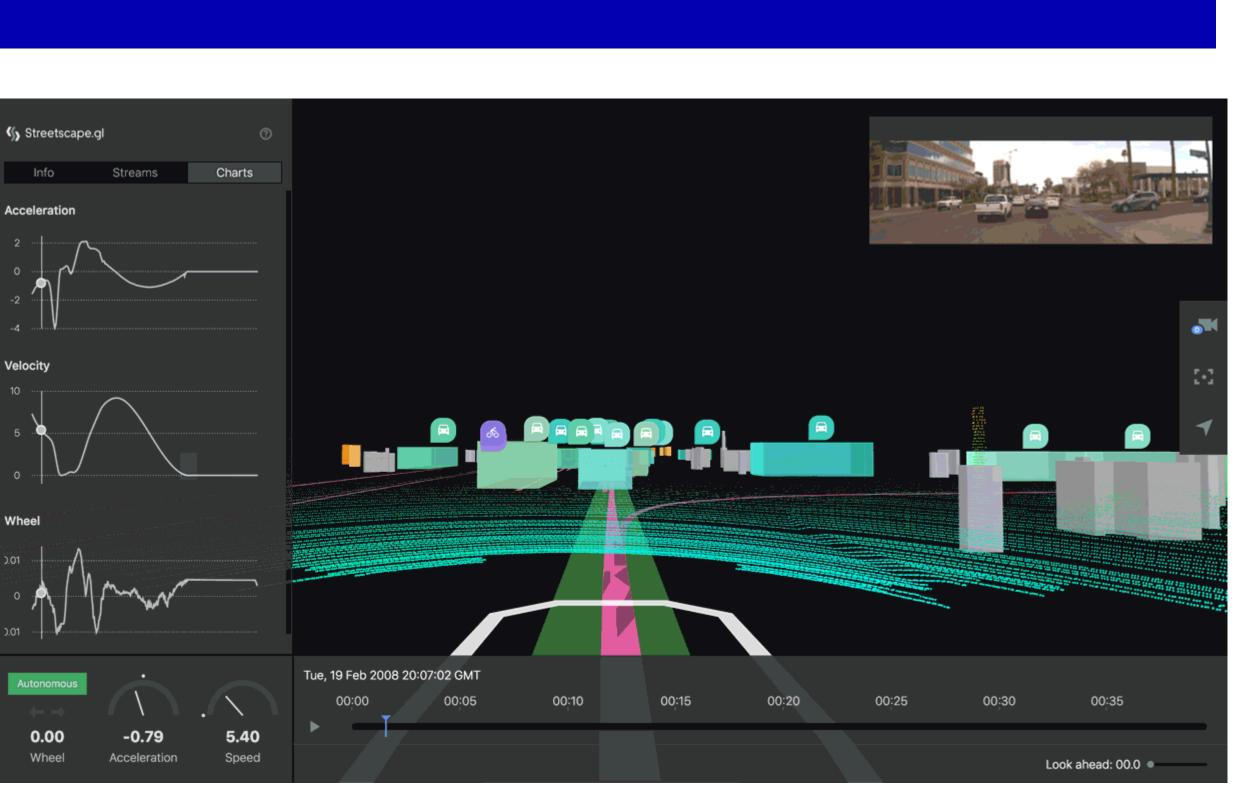
# **Deep Learning Today**



### Self-driving cars



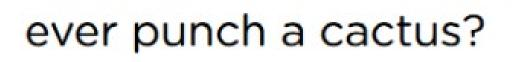
Co-financed by the European Union Connecting Europe Facility








# **Deep Learning Today**





#### **Emoticon suggestion**



Deep learning is great	×	Η βαθιά μάθηση είναι εξαιρετική	\$
	22 / 5,000	l vathiá máthisi eínai exairetikí	<

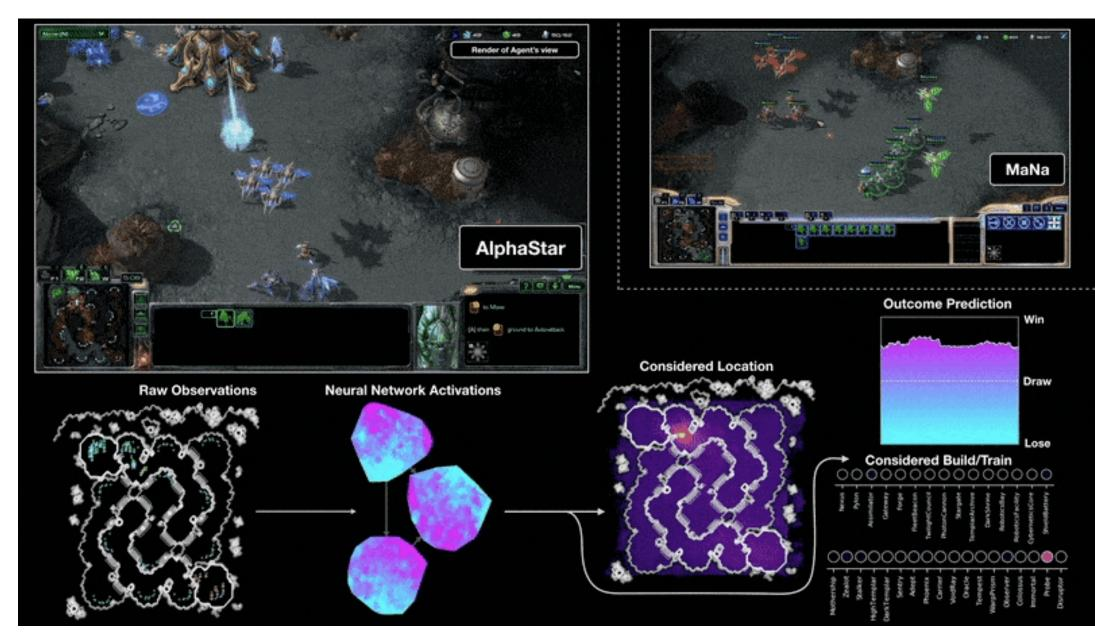
Machine translation







# **Deep Learning Today**



### Alpha Star



Co-financed by the European Union

Connecting Europe Facility



# MAI4CAREU

# **Deep Learning Today**

what is deep learning and how it is used in computer vision?

\$

Deep learning is a subfield of machine learning that involves training artificial neural networks with multiple layers, also known as deep neural networks, to perform tasks such as image and speech recognition, natural language processing, and decision making. In computer vision, deep learning algorithms are used to train models to identify and classify objects, recognize patterns, and perform tasks such as image segmentation, object detection, and image generation. These models can be trained on large datasets of labeled images and can improve in accuracy over time as they are exposed to more data. They are also used in realworld applications such as self-driving cars, security systems, and medical imaging.

ፊ ጥ

ChatGPT Jan 9 Version. Free Research Preview. Our goal is to make Al systems more natural and safe to interact with. Your feedback will help us improve.

### Automated Text Generation (ChatGPT)



**Co-financed by the European Union** Connecting Europe Facility

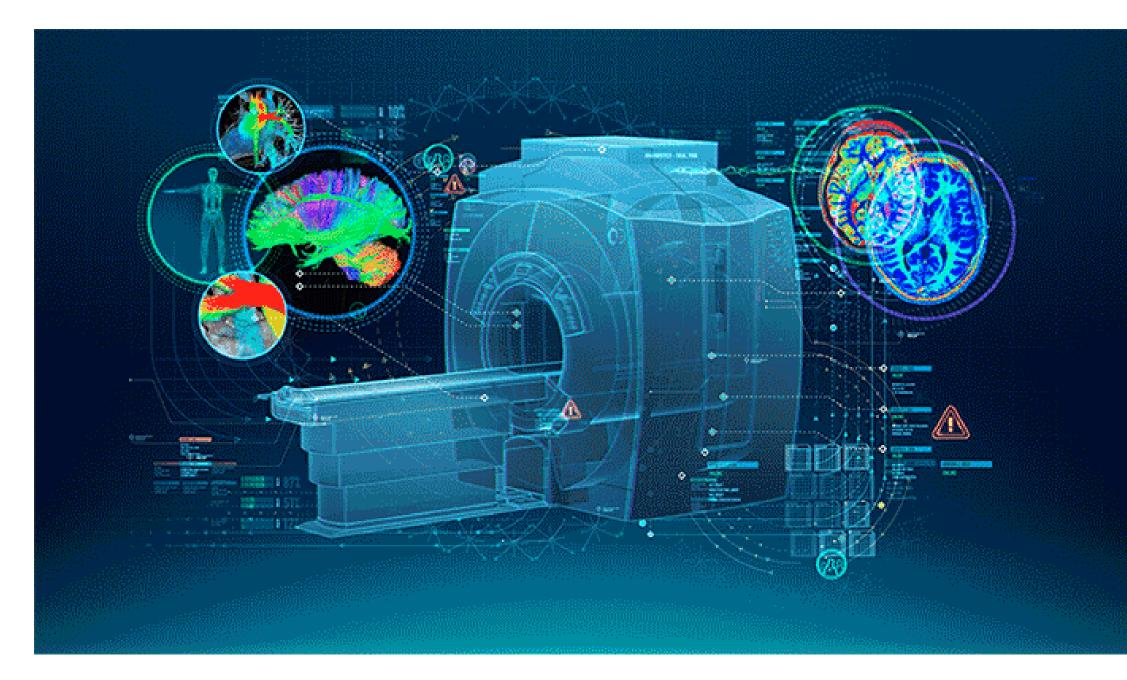


**Google Assistance** 





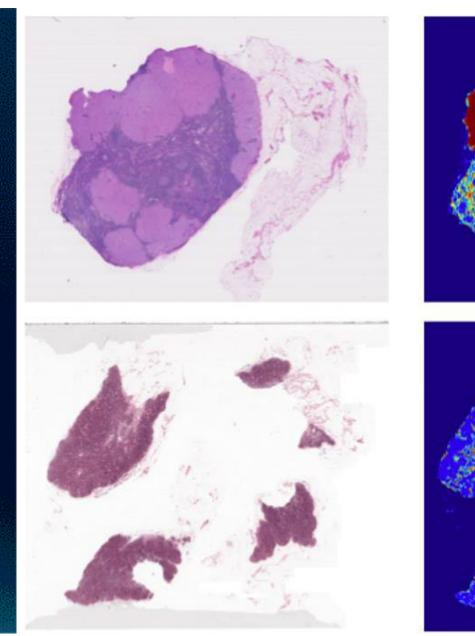
# **Deep Learning Today**

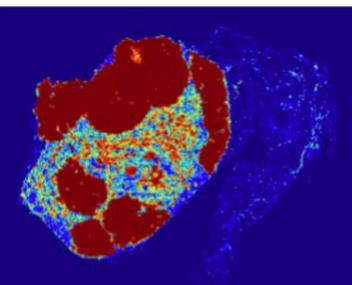


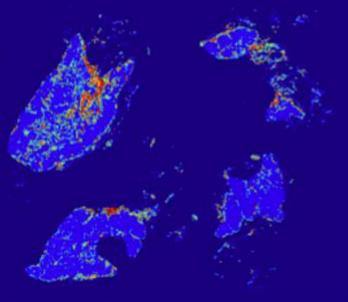
#### Healthcare, cancer detection

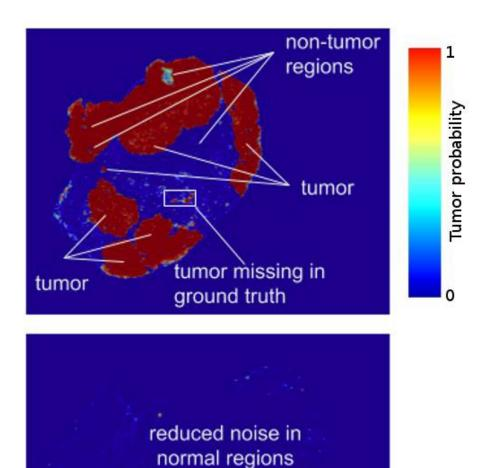


Co-financed by the European Union Connecting Europe Facility









(everywhere else)

tumor



# MAI4CAREU

Master programmes in Artificial Intelligence 4 Careers in Europe

# **Deep Learning Today**: Applications



Neckarfront in Tubingen, Germany ©Andreas Praefcke



by J.M.W. Turner, 1805



by Vincent van Gogh, 1889



Der Schrei by Edvard Munch, 1893

Gatys et al. 2016. Image Style Transfer Using Convolutional Neural Networks. Proc. CVPR 2016.



Co-financed by the European Union

Connecting Europe Facility

Femme nue assise by Pablo Picasso, 1910




by Wassily Kandinsky, 1913

#### Image style transfer





# **Deep Learning Today**: Applications



### Image coloring



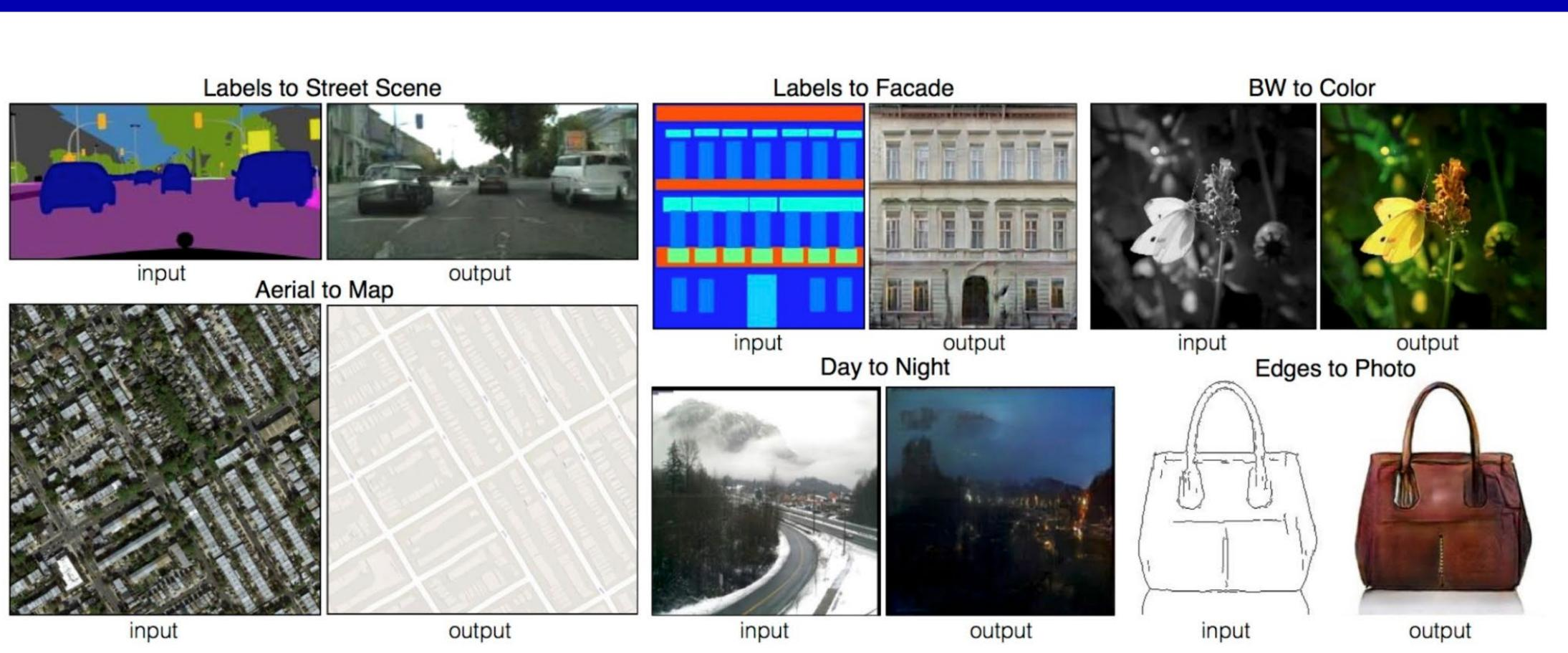
Co-financed by the European Union Connecting Europe Facility



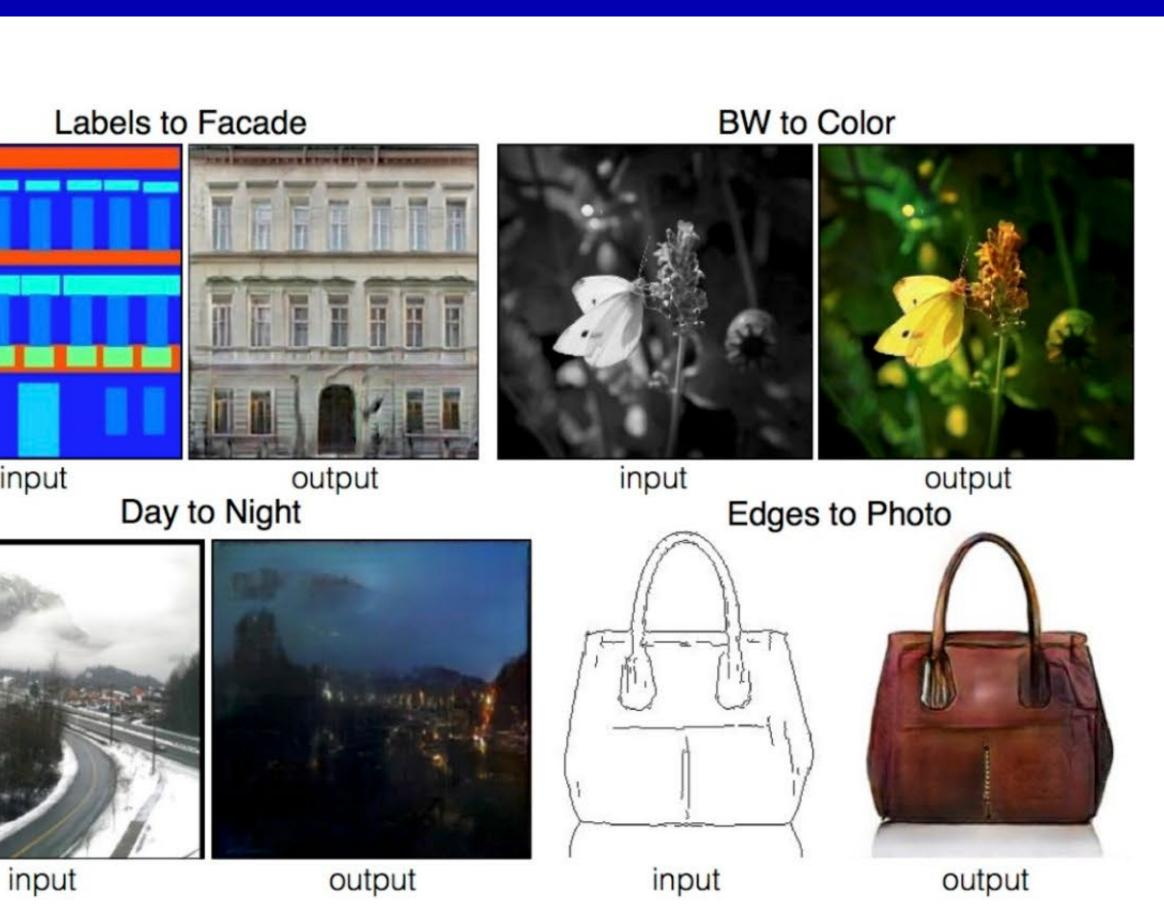




# **Deep Learning Today**: Applications










Co-financed by the European Union Connecting Europe Facility





# **Deep Learning Today**: Applications



### DeepSketch2Face



Co-financed by the European Union

Connecting Europe Facility







# **Deep Learning Today**: Applications



### Denoising, increase image resolution




Co-financed by the European Union **Connecting Europe Facility** 





# **Deep Learning Today**: Applications





### Generative networks



Co-financed by the European Union Connecting Europe Facility








### **Deep Learning Today**: Applications






Obvious Art, "Katsuwaka of the Dawn Lagoon", Image credits: Sotheby's.

GAN involves feeding thousands of images of the same style into a computer until the machine concludes that it has created a new portrait that it thinks accurately reflects that style.



Portrait Le Baron De Belamy, Image credits: Sotheby's.




Portrait of Edmond Belamy, 2018, created by GANs (Generative Adversarial Networks). Sold for \$432,500 on 25 October at Christie's in New York. Image © Obvious





### **Deep Learning Today**: Applications



### Generative style transfer



Co-financed by the European Union **Connecting Europe Facility** 



### https://thispersondoesnotexist.com/





### **Deep Learning Today**: Timeline of images generated by artificial intelligence

### 2014




Goodfellow et al. (2014) - Generative Adversarial Networks

### 2015



Radford, Metz, and Chintala (2015) - Unsupervised Representation Learning with Deep Convolutional GANs


### 2016



2021

Liu and Tuzel (2016) - Coupled GANs

2020



Ho, Jain, & Abbeel (2020) - Denoising Diffusion Probabilistic Models



Ramesh et al. (2021) – Zero-Shot Text-to-Image Generation (OpenAI's DALL-E 1)



Co-financed by the European Union

Connecting Europe Facility



Karras et al. (2017) – Progressive Growing of GANs for Improved Quality, Stability, and Variation

### 2018

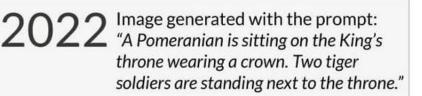


Karras, Laine, and Aila (2018) - A Style-Based Generator Architecture for Generative Adversarial Networks



the Image Quality of StyleGAN

Image generated with the prompt: *"a couple of people are sitting on a* wood bench"





Saharia et al. (2022) - Photorealistic Text-to-Image Diffusion Models with Deep Language Understanding (Google's Imagen)





### **Deep Learning Today:** Applications




### Sketch-Guided Text-to-Image







### **Deep Learning Today**: Applications



Input images



in the Acropolis





in a doghouse in a bucket

sleepi



getting a haircut

### Text-driven content image generation [DreamBooth]



Co-financed by the European Union **Connecting Europe Facility** 

Input images



Input images





A [V] teapot floating A [V] teapot floating in the sea



a [V] teapot



in milk



A bear pouring from A transparent [V] teapot with milk inside









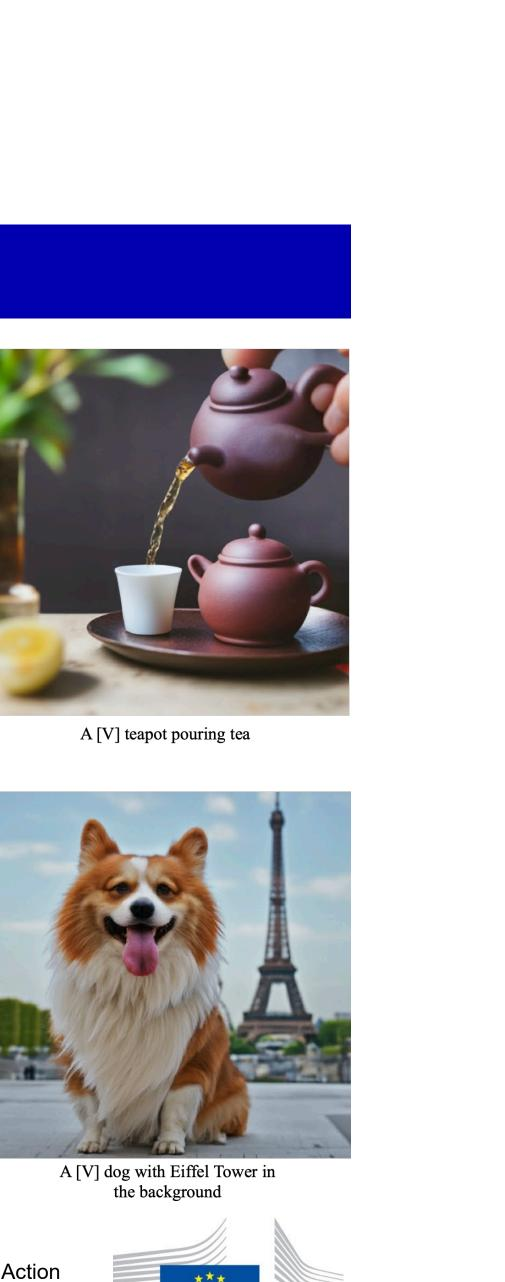
A [V] dog in Coachella



A [V] dog in the A [V] dog in the Versailles hall of mirrors gardens of Versailles



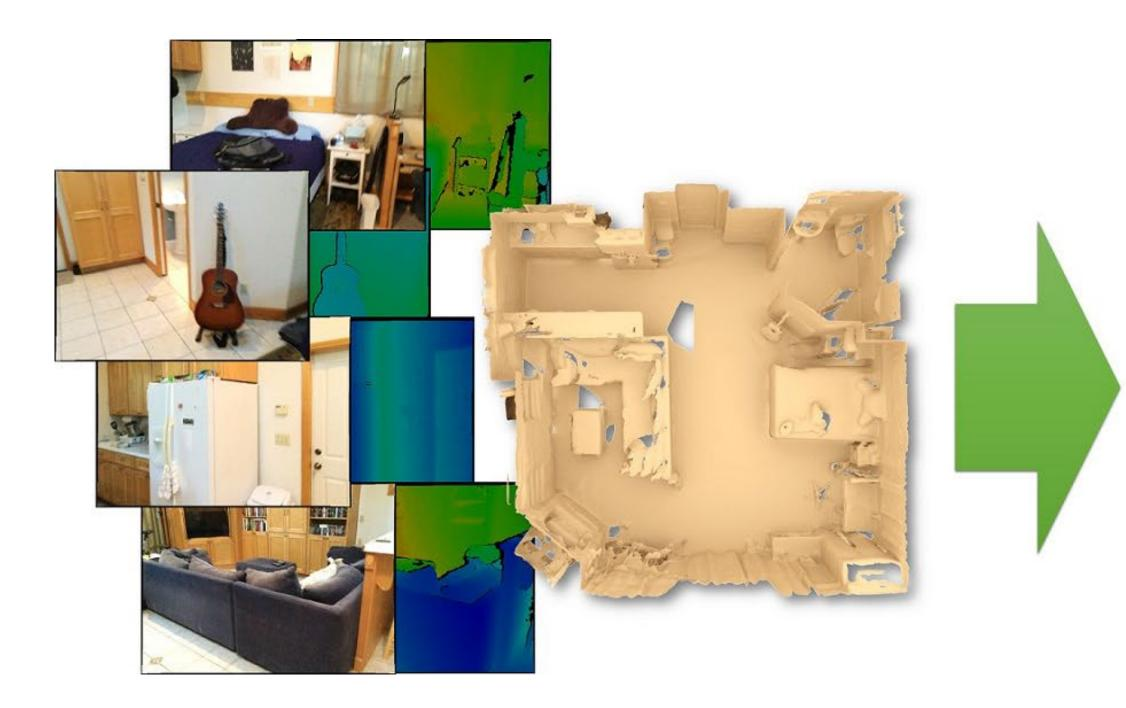
A [V] dog in mountain Fuji








### **Deep Learning Today**: Applications



### Scan and scene reconstruction



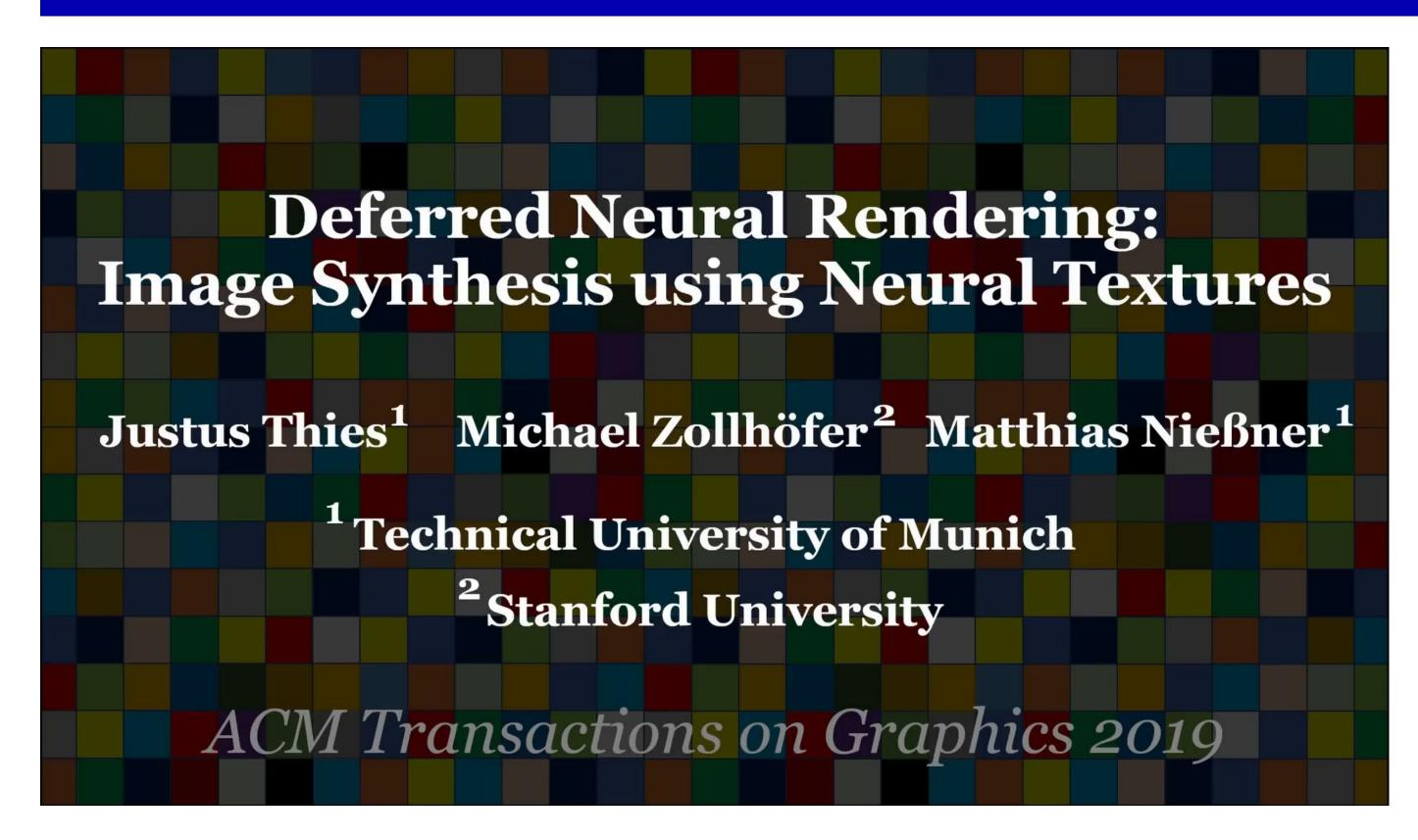








**Deep Learning Today:** Applications



### Facial animation synthesis




Co-financed by the European Union Connecting Europe Facility







### **Deep Learning Today**: Applications




### Pose detection in 2D







### **Deep Learning Today**



### Pose detection in 3D

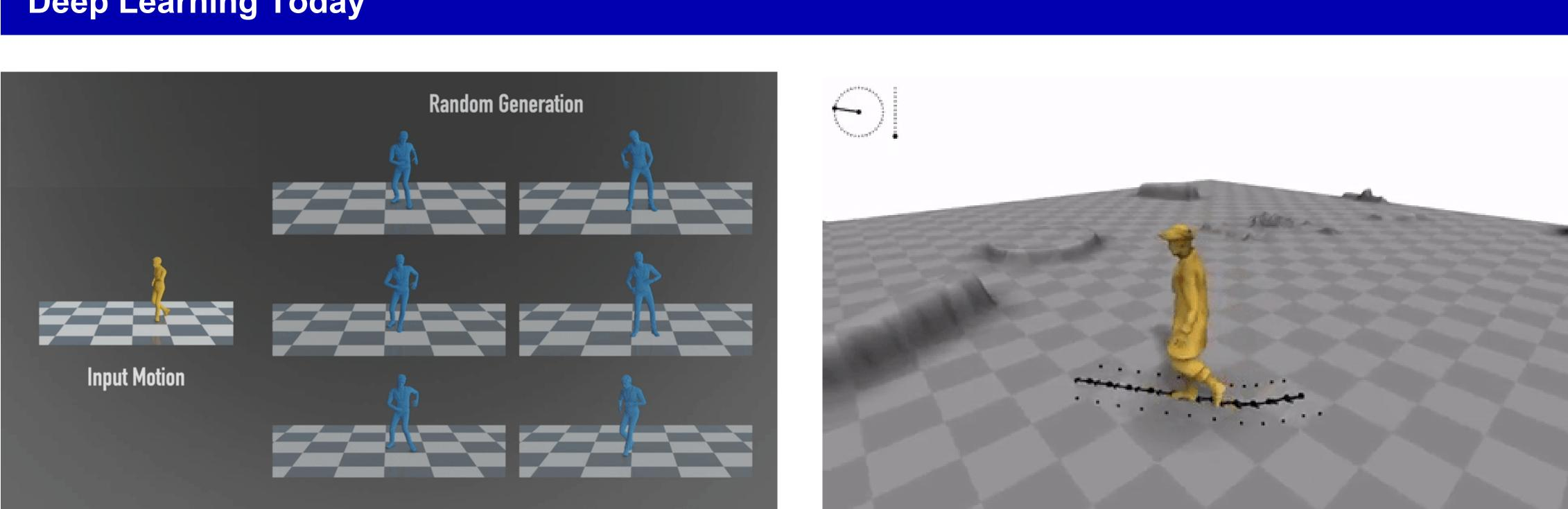


Co-financed by the European Union Connecting Europe Facility





### **Deep Learning Today**



### Motion Synthesis



Co-financed by the European Union

Connecting Europe Facility









### Motion Synthesis










### **Deep Learning Today**






### Motion style transfer



Co-financed by the European Union

Connecting Europe Facility






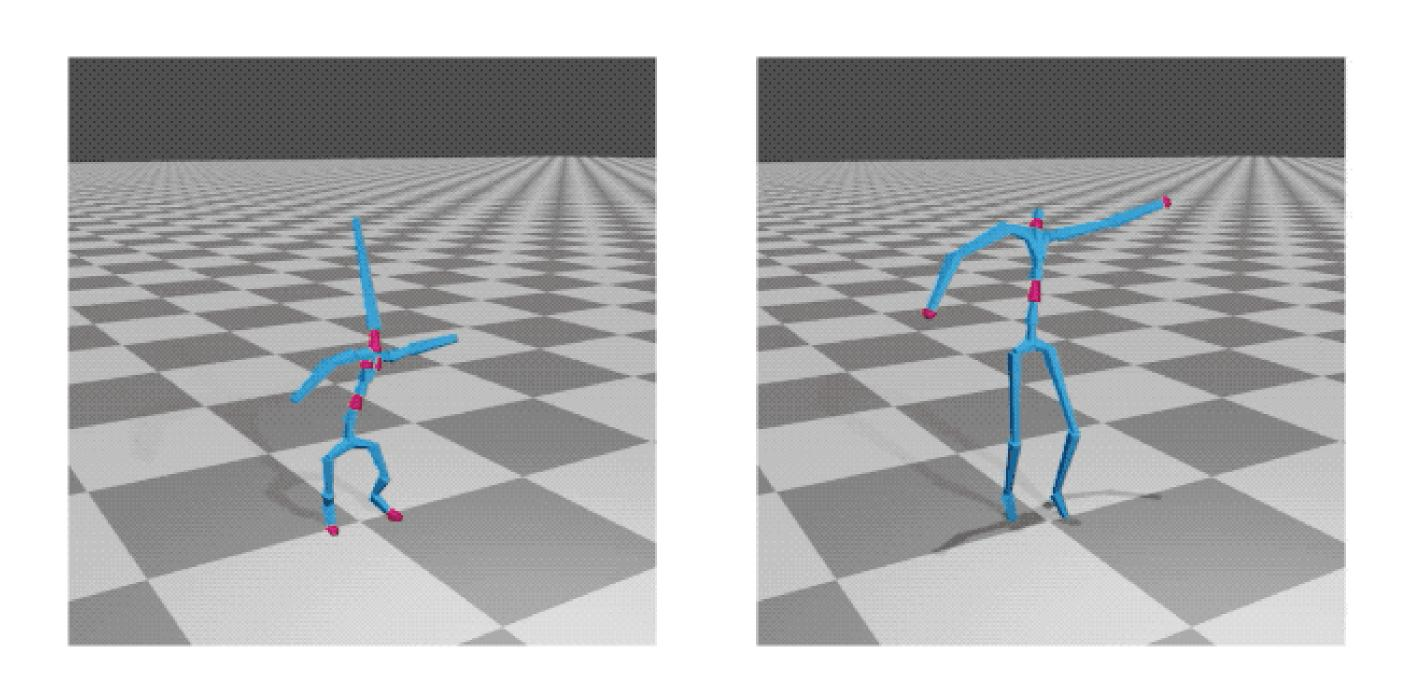






### **Deep Learning Today**





### Motion Retargeting

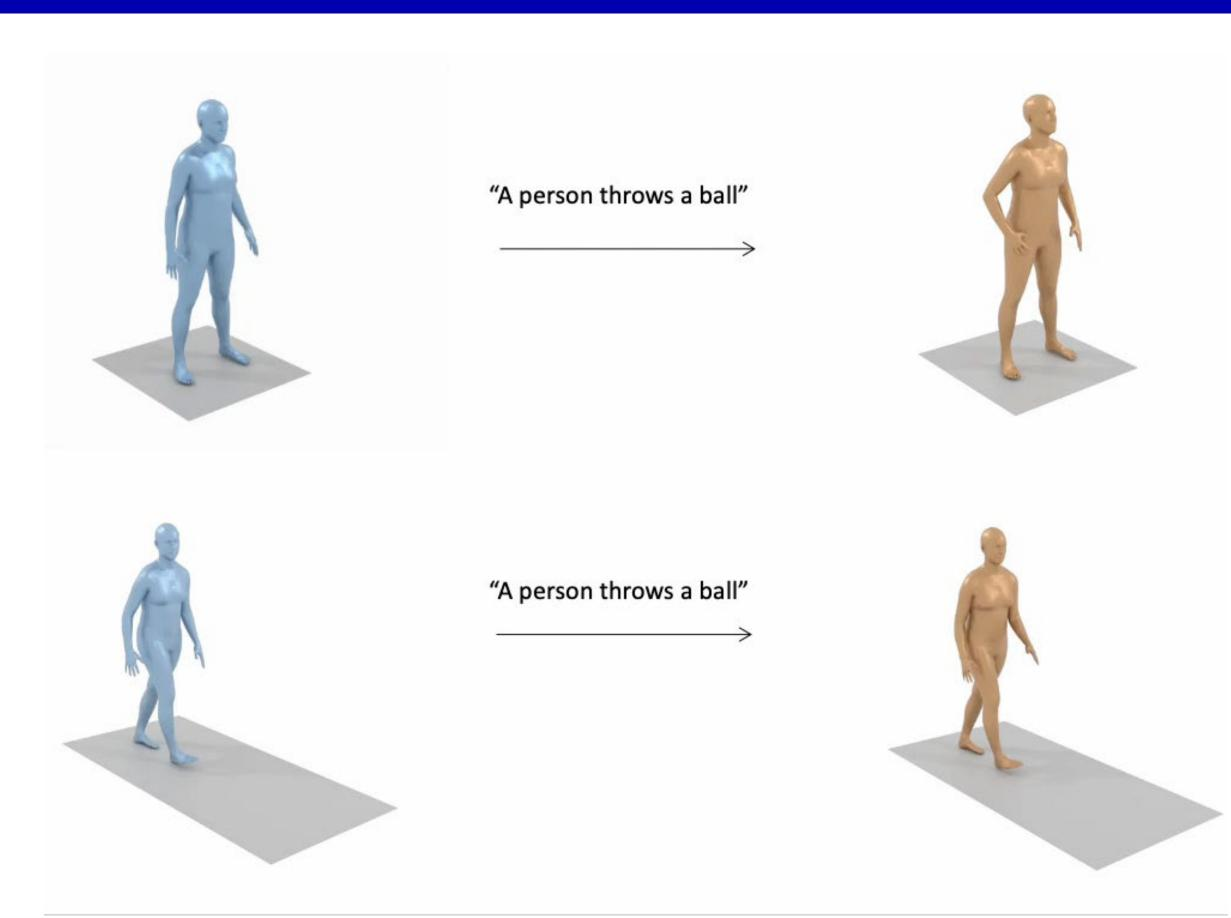


Co-financed by the European Union Connecting Europe Facility





### **Deep Learning Today**



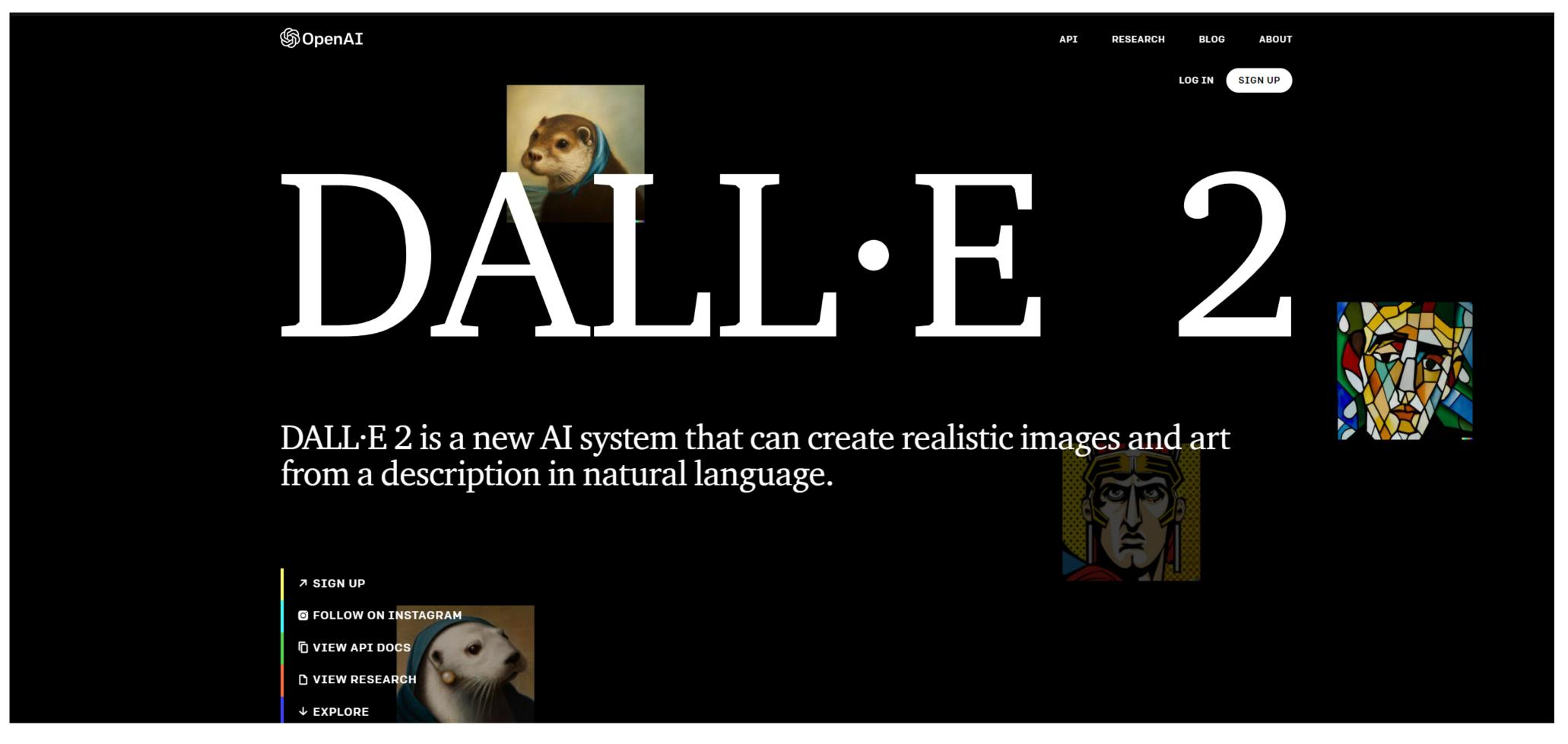
### **Text-to-Animation**



Co-financed by the European Union Connecting Europe Facility







### https://openai.com/dall-e-2/

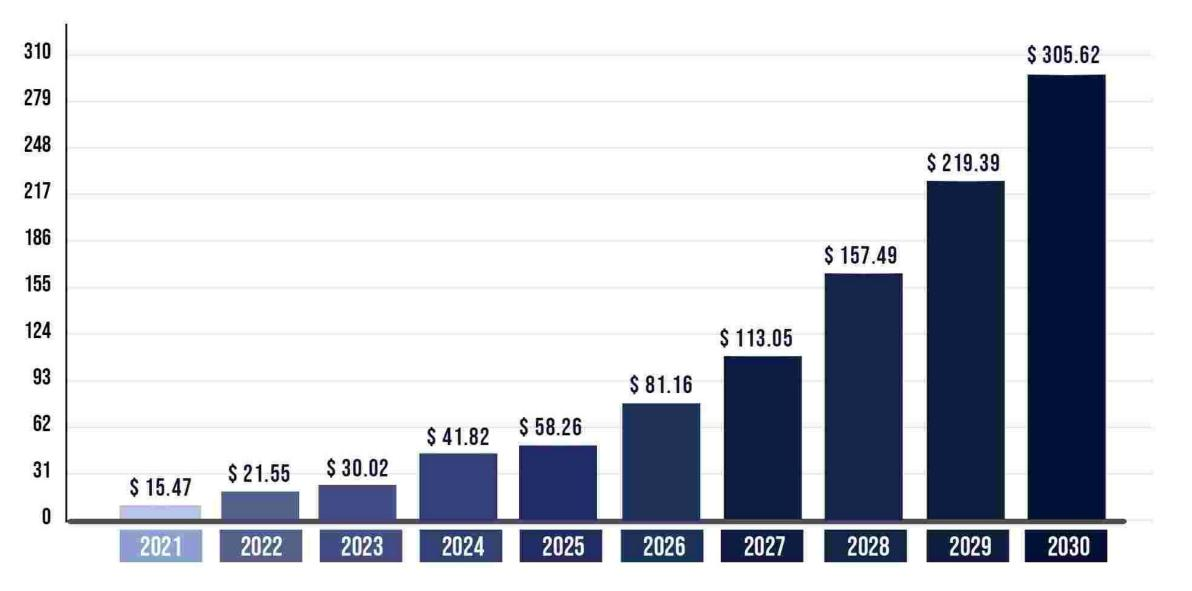


Co-financed by the European Union Connecting Europe Facility





### **Deep Learning Market**



Deep learning market (in USD Billions)



Co-financed by the European Union Connecting Europe Facility

# **Deep Learning Job Perspective**

### **Excellent Job Perspectives!**

- Automation requires ML/DL -> growth!
- Top-notch companies will gladly hire you!

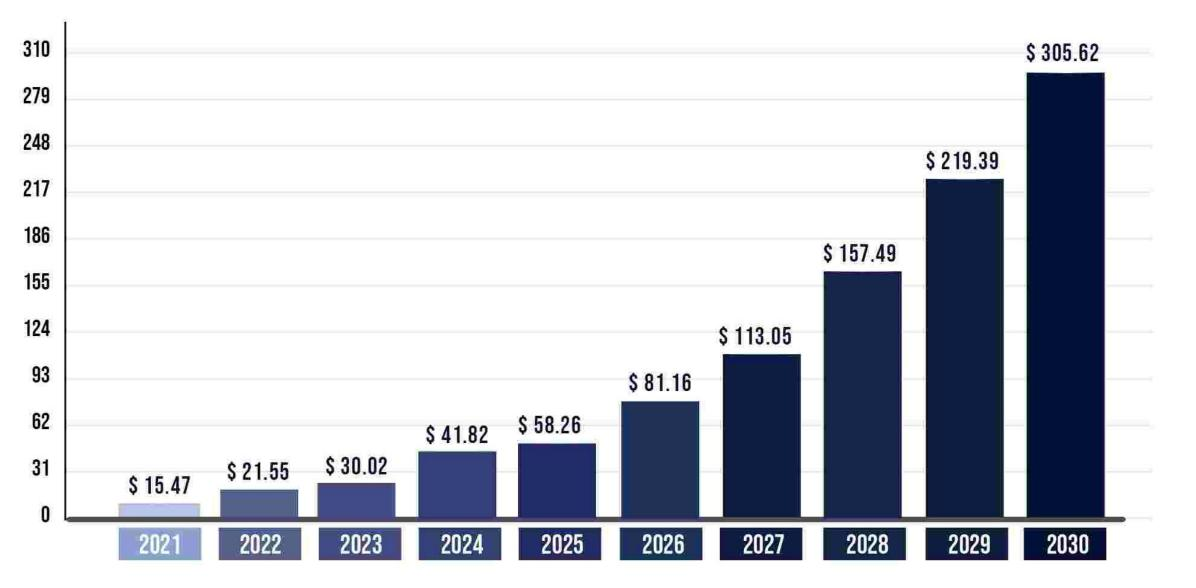
### Many industries now:

- **IT-Companies**
- Cars, Logistic, Health Care, etc...
- Manufacturing / Robotics, etc...





### **Deep Learning Market**



Deep learning market (in US\$ Billions)



Co-financed by the European Union Connecting Europe Facility

# **But: Also Challenging!**

### High level understanding is not enough

- Need proper theory background
- Need proper practical skillsets

### Can be competitive!

- Many good people
- Downloading scripts / running code not enough
- Deeper understanding often requires PhDs





How can we stay current?

# This field moves fast, and papers get old on a timescale of months, so keeping your finger on the pulse can be tough.



Co-financed by the European Union


**Connecting Europe Facility** 






### **Deep Learning Memes**







What my friends think I do



What mathematicians think I do





Co-financed by the European Union **Connecting Europe Facility** 



# **Deep Learning**



What other computer scientists think I do





# Thank you See you next week



Co-financed by the European Union

Connecting Europe Facility

92



